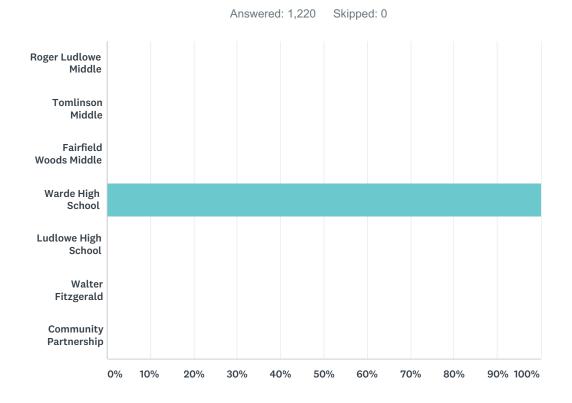


### 2018-2019 Climate Survey Responses

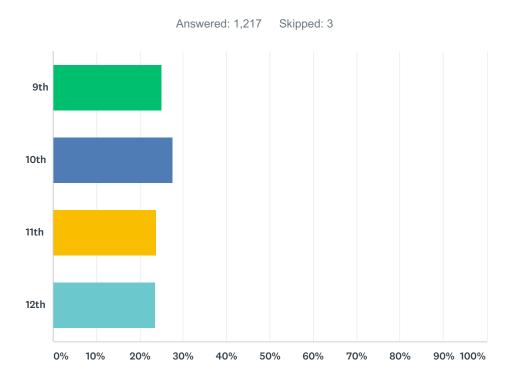
#### FAIRFIELD WARDE HIGH SCHOOL STUDENT INPUT

### Q1 I attend the following school.



ANSWER CHOICES	RESPONSES	
Roger Ludlowe Middle	0.00%	0
Tomlinson Middle	0.00%	0
Fairfield Woods Middle	0.00%	0
Warde High School	100.00%	1,220
Ludlowe High School	0.00%	0
Walter Fitzgerald	0.00%	0
Community Partnership	0.00%	0
TOTAL		1,220

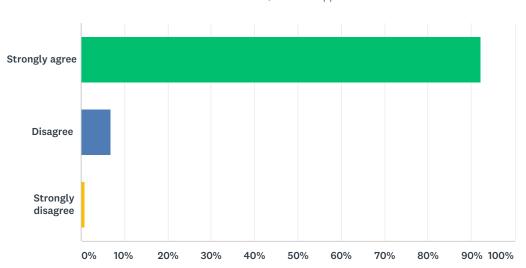
### **Q2** Current Grade



ANSWER CHOICES	RESPONSES	
9th	25.04%	303
10th	27.52%	333
11th	23.88%	289
12th	23.55%	285
TOTAL		1,210

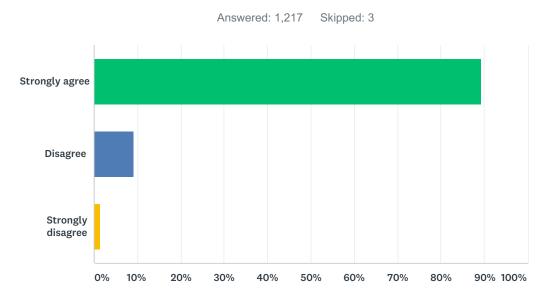
## Q3 I like my school





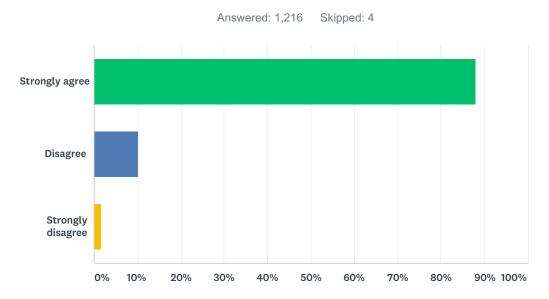
ANSWER CHOICES	RESPONSES	
Strongly agree	92.29%	1,125
Disagree	6.89%	84
Strongly disagree	0.82%	10
TOTAL		1,219

## Q4 I like my school building



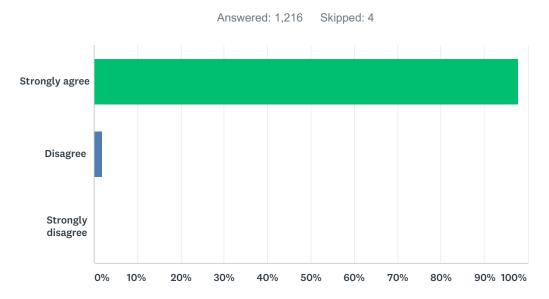
ANSWER CHOICES	RESPONSES	
Strongly agree	89.24%	1,086
Disagree	9.20%	112
Strongly disagree	1.56%	19
TOTAL		1,217

### Q5 My school has enough space for teaching, studying and activities



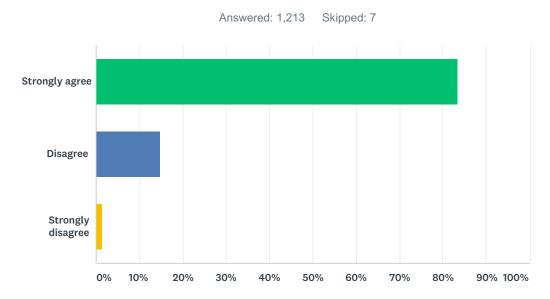
ANSWER CHOICES	RESPONSES	
Strongly agree	88.08%	1,071
Disagree	10.28%	125
Strongly disagree	1.64%	20
TOTAL		1,216

### Q6 I have sufficient access to computers and technology at my school



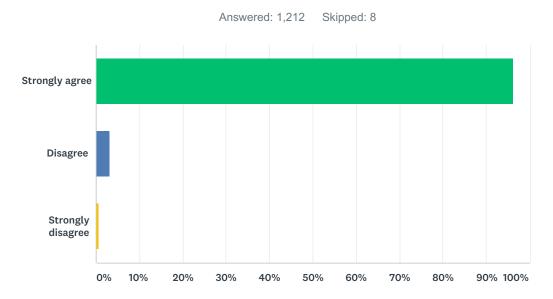
ANSWER CHOICES	RESPONSES	
Strongly agree	97.86%	1,190
Disagree	1.97%	24
Strongly disagree	0.16%	2
TOTAL		1,216

## Q7 My school is kept clean and well maintained



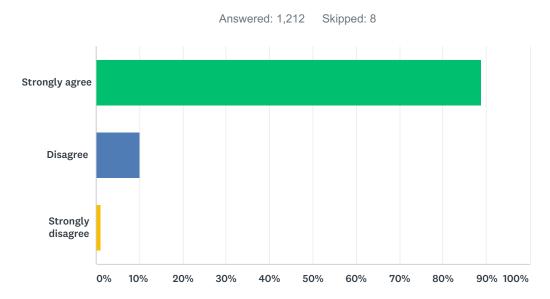
ANSWER CHOICES	RESPONSES	
Strongly agree	83.51%	1,013
Disagree	14.92%	181
Strongly disagree	1.57%	19
TOTAL		1,213

# Q8 My school has adequate resources for learning (books, supplies, materials, etc)



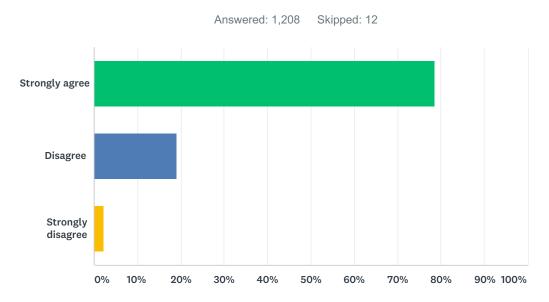
ANSWER CHOICES	RESPONSES	
Strongly agree	96.20%	1,166
Disagree	3.22%	39
Strongly disagree	0.58%	7
TOTAL		1,212

## Q9 There are high expectations for learning at my school



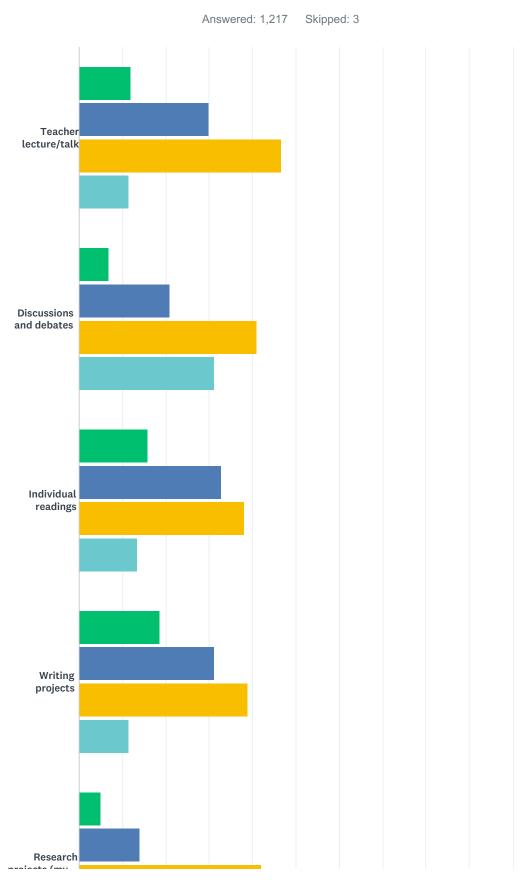
ANSWER CHOICES	RESPONSES	
Strongly agree	88.86%	1,077
Disagree	10.07%	122
Strongly disagree	1.07%	13
TOTAL		1,212

### Q10 There are high expectations for teaching at my school

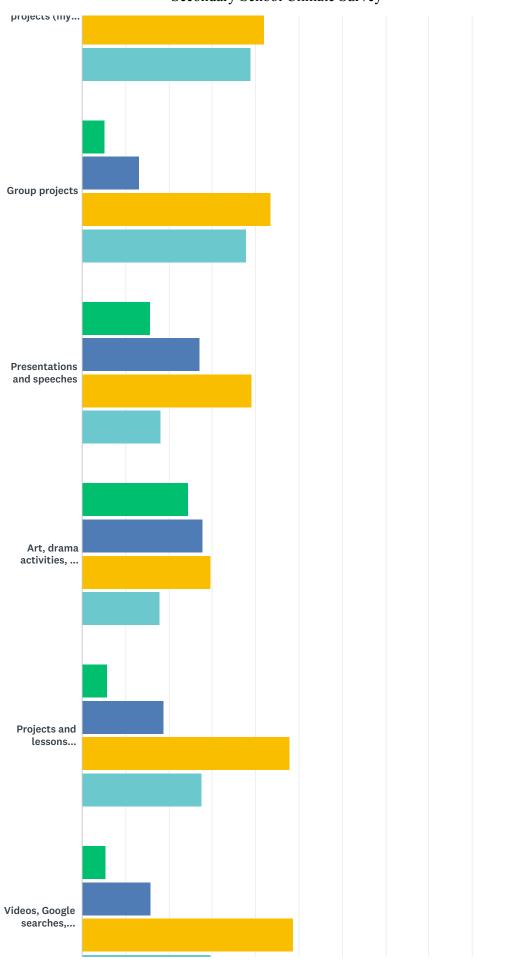


ANSWER CHOICES	RESPONSES	
Strongly agree	78.56% 9	949
Disagree	19.04%	230
Strongly disagree	2.40%	29
TOTAL	1,2	208

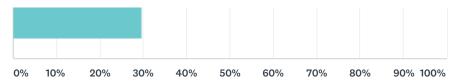
# Q11 How much do each of the classroom activities and approach to assignments interest or engage you



#### Secondary School Climate Survey



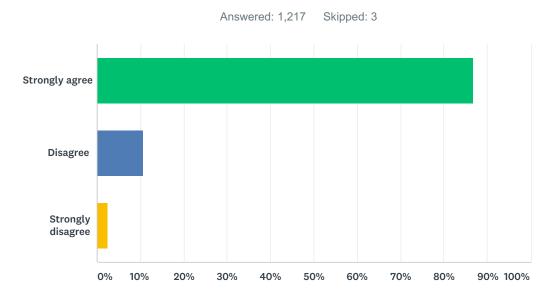
#### Secondary School Climate Survey



Not at all	Very little	Some	Very much
------------	-------------	------	-----------

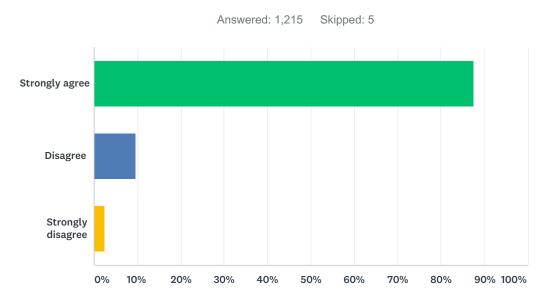
	NOT AT ALL	VERY LITTLE	SOME	VERY MUCH	TOTAL
Teacher lecture/talk	12.00%	29.88%	46.61%	11.51%	
	145	361	563	139	1,208
Discussions and debates	6.89%	20.93%	41.03%	31.15%	
	83	252	494	375	1,204
Individual readings	15.82%	32.89%	37.99%	13.31%	
	189	393	454	159	1,195
Writing projects	18.53%	31.22%	38.81%	11.44%	
	222	374	465	137	1,198
Research projects (my choice to present the way I want)	5.12%	14.12%	41.95%	38.81%	
	62	171	508	470	1,211
Group projects	5.27%	13.25%	43.54%	37.94%	
	64	161	529	461	1,215
Presentations and speeches	15.61%	27.13%	39.15%	18.11%	
	187	325	469	217	1,198
Art, drama activities, and role plays	24.48%	27.78%	29.68%	18.05%	
	297	337	360	219	1,213
Projects and lessons involving technology presentations	5.86%	18.74%	47.81%	27.58%	
	71	227	579	334	1,211
Videos, Google searches, websites	5.45%	15.94%	48.80%	29.81%	
	66	193	591	361	1,211

## Q12 I feel like I belong at my school



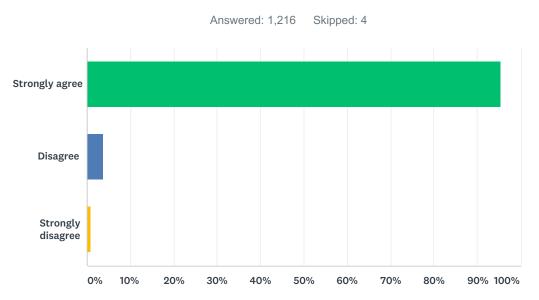
ANSWER CHOICES	RESPONSES	
Strongly agree	86.85%	1,057
Disagree	10.60%	129
Strongly disagree	2.55%	31
TOTAL		1,217

# Q13 I have opportunities to express myself at school



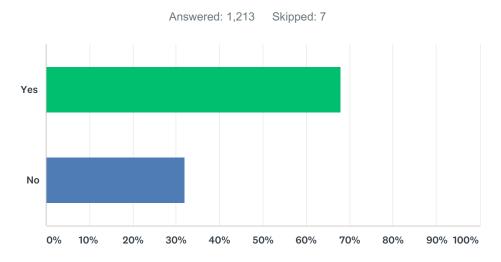
ANSWER CHOICES	RESPONSES	
Strongly agree	87.74%	1,066
Disagree	9.71%	118
Strongly disagree	2.55%	31
TOTAL		1,215

# Q14 Students have many opportunities in my school to get involved in sports, clubs, and other school activities outside of class



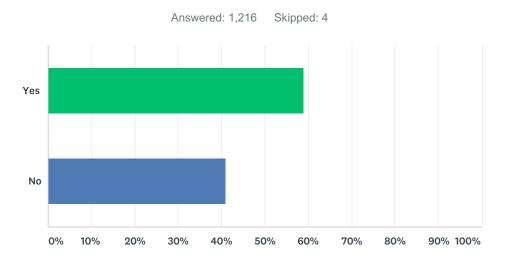
ANSWER CHOICES	RESPONSES	
Strongly agree	95.39%	1,160
Disagree	3.78%	46
Strongly disagree	0.82%	10
TOTAL		1,216

# Q15 I am involved in an after or before school club or activity



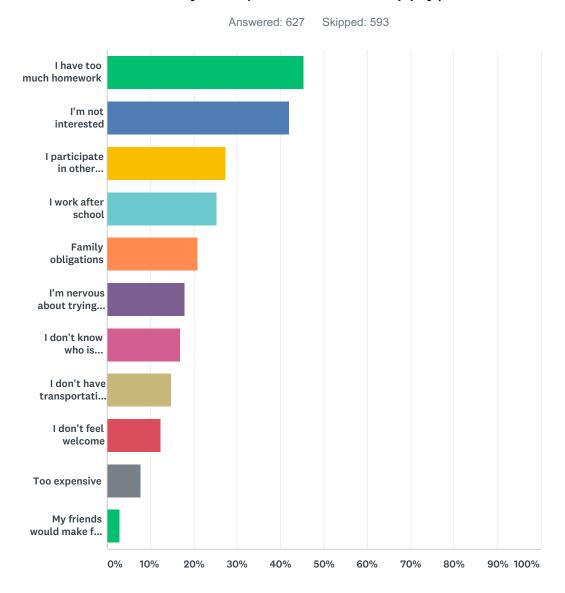
ANSWER CHOICES	RESPONSES	
Yes	68.10%	826
No	31.90%	387
TOTAL		1,213

### Q16 I am involved in athletics at school



ANSWER CHOICES	RESPONSES	
Yes	58.96%	717
No	41.04%	499
TOTAL		1,216

# Q17 If you do not participate in clubs, activities, or athletics after school, why not (check all that apply)

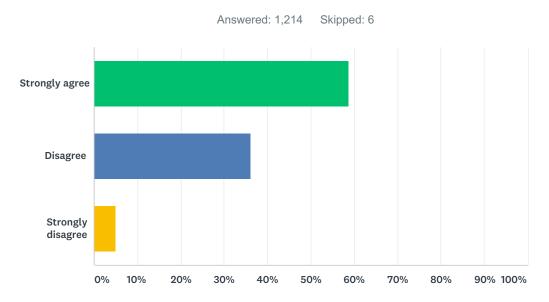


ANSWER CHOICES	RESPONSES	
I have too much homework	45.30%	284
I'm not interested	42.11%	264
I participate in other community activities	27.43%	172
I work after school	25.36%	159
Family obligations	20.89%	131
I'm nervous about trying new things	18.02%	113
I don't know who is participating	16.91%	106
I don't have transportation to get home	14.83%	93
I don't feel welcome	12.28%	77

#### Secondary School Climate Survey

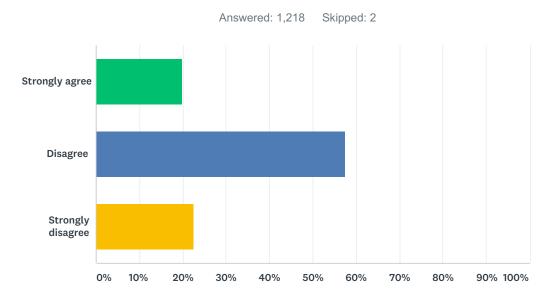
Too expensive	7.81%	49
My friends would make fun of me	3.03%	19
Total Respondents: 627		

### Q18 Students at my school do their best, even when work is challenging



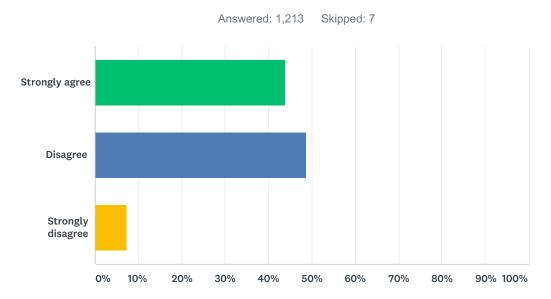
ANSWER CHOICES	RESPONSES
Strongly agree	58.73% 713
Disagree	36.24% 440
Strongly disagree	5.02% 61
TOTAL	1,214

### Q19 Students at my school do all their homework



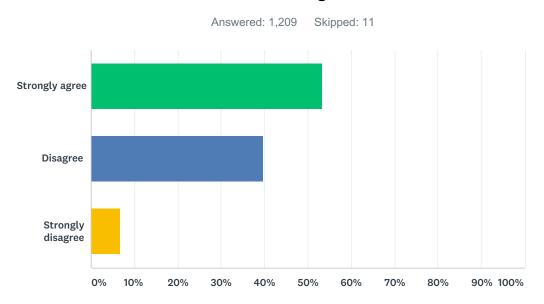
ANSWER CHOICES	RESPONSES	
Strongly agree	19.95%	243
Disagree	57.55%	701
Strongly disagree	22.50%	274
TOTAL		1,218

# Q20 Students at my school think it is OK to cheat



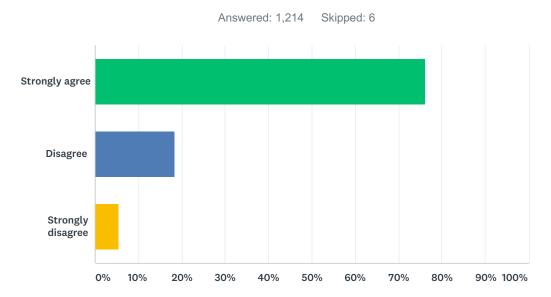
ANSWER CHOICES	RESPONSES	
Strongly agree	43.86%	532
Disagree	48.72%	591
Strongly disagree	7.42%	90
TOTAL		1,213

# Q21 Students at my school think it is OK to cheat if other students are cheating



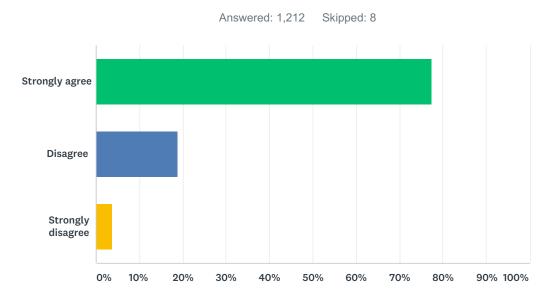
ANSWER CHOICES	RESPONSES
Strongly agree	53.43% 646
Disagree	39.78% 481
Strongly disagree	6.78% 82
TOTAL	1,209

### Q22 I have gone for extra help with my teachers outside of class time



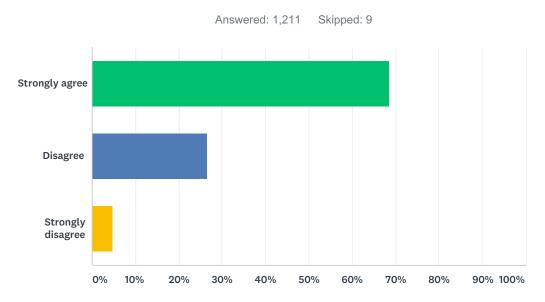
ANSWER CHOICES	RESPONSES	
Strongly agree	76.19%	925
Disagree	18.45%	224
Strongly disagree	5.35%	65
TOTAL		1,214

### Q23 Students at my school treat each other with courtesy and respect



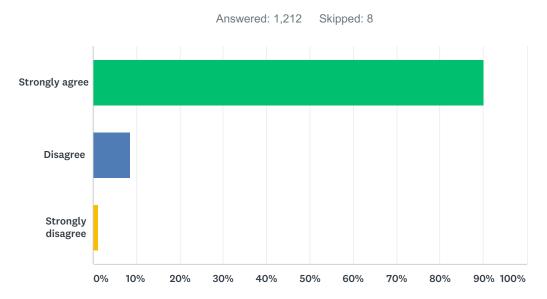
ANSWER CHOICES	RESPONSES	
Strongly agree	77.48%	939
Disagree	18.81%	228
Strongly disagree	3.71%	45
TOTAL		1,212

# Q24 Students at my school are well behaved



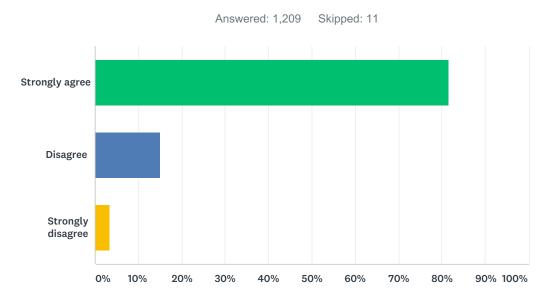
ANSWER CHOICES	RESPONSES	
Strongly agree	68.70%	832
Disagree	26.51%	321
Strongly disagree	4.79%	58
TOTAL		1,211

### Q25 Students at my school help each other when asked



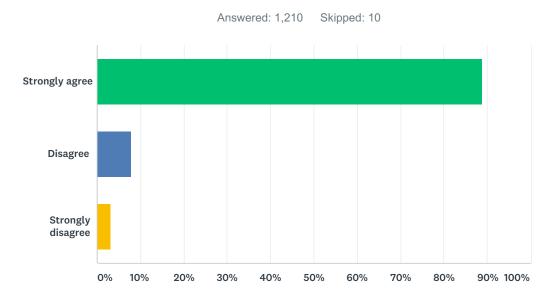
ANSWER CHOICES	RESPONSES	
Strongly agree	90.26%	1,094
Disagree	8.58%	104
Strongly disagree	1.16%	14
TOTAL		1,212

### Q26 Students at my school respect differences in other students



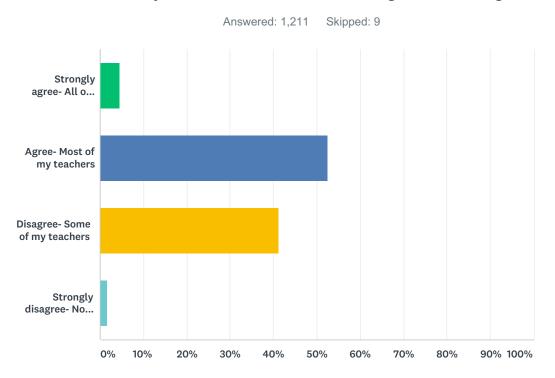
ANSWER CHOICES	RESPONSES
Strongly agree	81.64% 987
Disagree	14.97% 181
Strongly disagree	3.39% 41
TOTAL	1,209

#### Q27 I would recommend this school to others



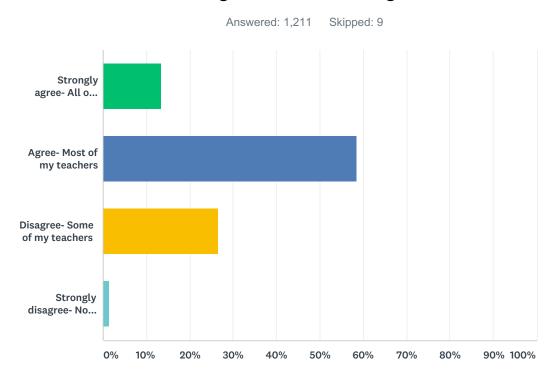
ANSWER CHOICES	RESPONSES	
Strongly agree	88.84%	1,075
Disagree	8.02%	97
Strongly disagree	3.14%	38
TOTAL		1,210

### Q28 My teachers make learning interesting



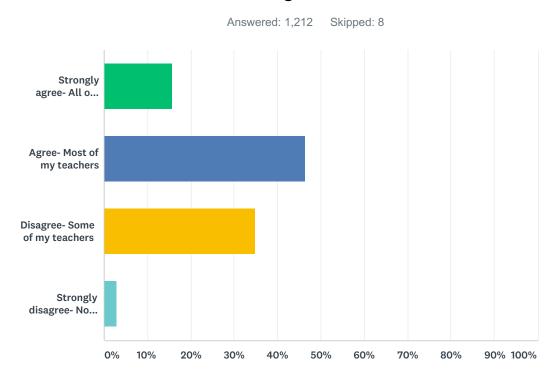
ANSWER CHOICES	RESPONSES	
Strongly agree- All of my teachers	4.71%	57
Agree- Most of my teachers	52.44%	635
Disagree- Some of my teachers	41.12%	498
Strongly disagree- None of my teachers	1.73%	21
TOTAL		1,211

# Q29 My teachers encourage students to take risks and share their ideas about things we are learning in class



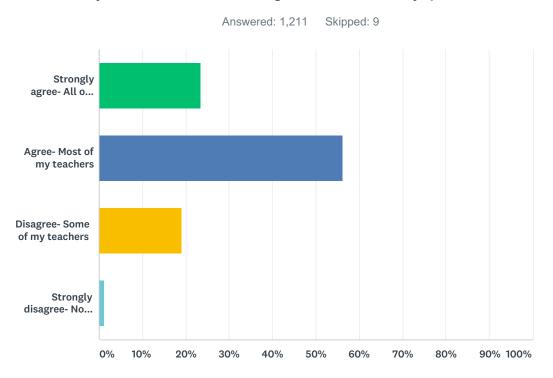
ANSWER CHOICES	RESPONSES	
Strongly agree- All of my teachers	13.38%	162
Agree- Most of my teachers	58.55%	709
Disagree- Some of my teachers	26.67%	323
Strongly disagree- None of my teachers	1.40%	17
TOTAL		1,211

# Q30 My teachers help me improve my work if I do poorly on an assignment



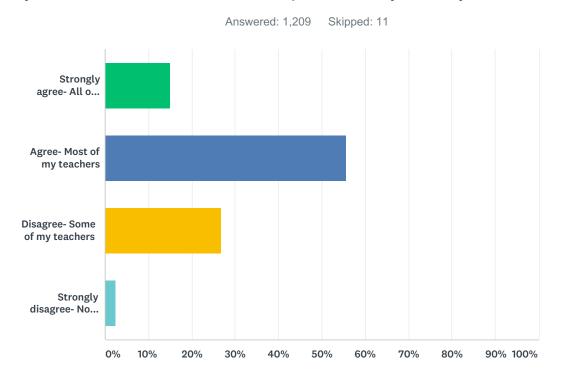
ANSWER CHOICES	RESPONSES	
Strongly agree- All of my teachers	15.59%	189
Agree- Most of my teachers	46.53%	564
Disagree- Some of my teachers	34.90%	423
Strongly disagree- None of my teachers	2.97%	36
TOTAL		1,212

### Q31 My teachers challenge me to do my personal best



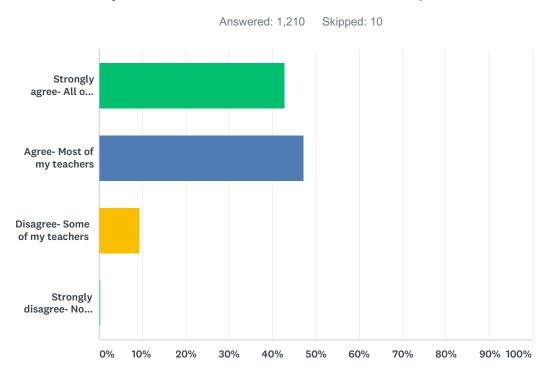
ANSWER CHOICES	RESPONSES	
Strongly agree- All of my teachers	23.45%	284
Agree- Most of my teachers	56.23%	681
Disagree- Some of my teachers	18.99%	230
Strongly disagree- None of my teachers	1.32%	16
TOTAL		1,211

### Q32 My teachers communicate important day-to-day information to me



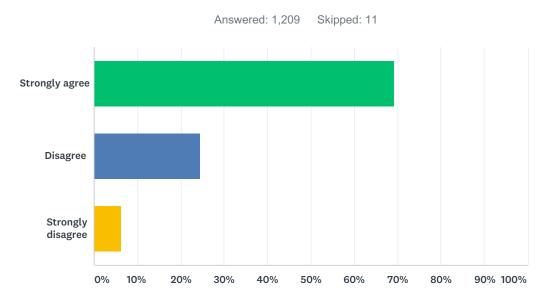
ANSWER CHOICES	RESPONSES	
Strongly agree- All of my teachers	15.14%	183
Agree- Most of my teachers	55.67%	673
Disagree- Some of my teachers	26.72%	323
Strongly disagree- None of my teachers	2.48%	30
TOTAL		1,209

#### Q33 My teachers listen to me when I speak in class



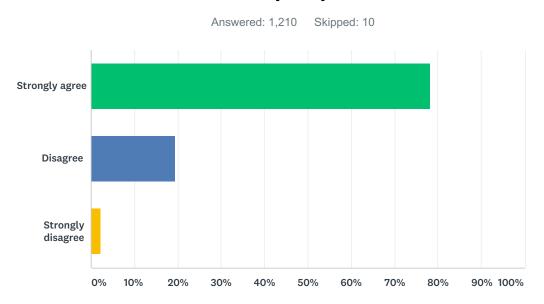
ANSWER CHOICES	RESPONSES	
Strongly agree- All of my teachers	42.81%	518
Agree- Most of my teachers	47.36%	573
Disagree- Some of my teachers	9.34%	113
Strongly disagree- None of my teachers	0.50%	6
TOTAL		1,210

### Q34 I can talk to my teachers about problems or concerns



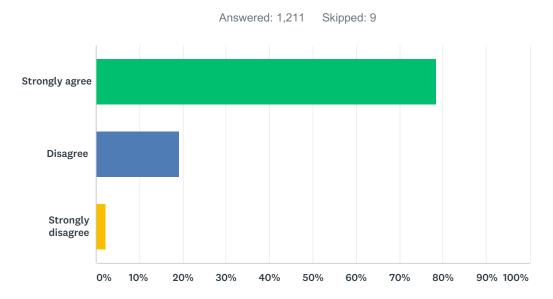
ANSWER CHOICES	RESPONSES	
Strongly agree	69.15%	836
Disagree	24.57%	297
Strongly disagree	6.29%	76
TOTAL		1,209

### Q35 My teachers give me the opportunity to show what I have learned in many ways



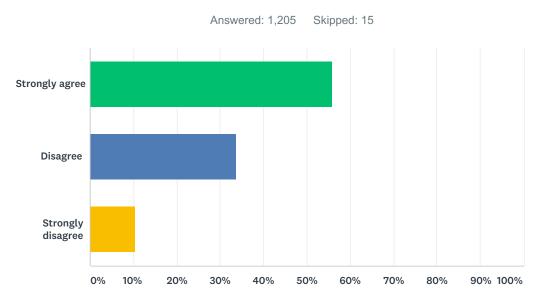
ANSWER CHOICES	RESPONSES	
Strongly agree	78.35%	948
Disagree	19.42%	235
Strongly disagree	2.23%	27
TOTAL		1,210

#### Q36 My teachers show me how to understand and learn from my mistake



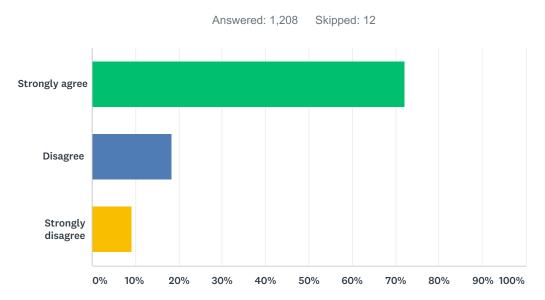
ANSWER CHOICES	RESPONSES	
Strongly agree	78.53%	951
Disagree	19.24%	233
Strongly disagree	2.23%	27
TOTAL		1,211

## Q37 Teachers and other adults at this school listen to students' ideas about how to improve the school



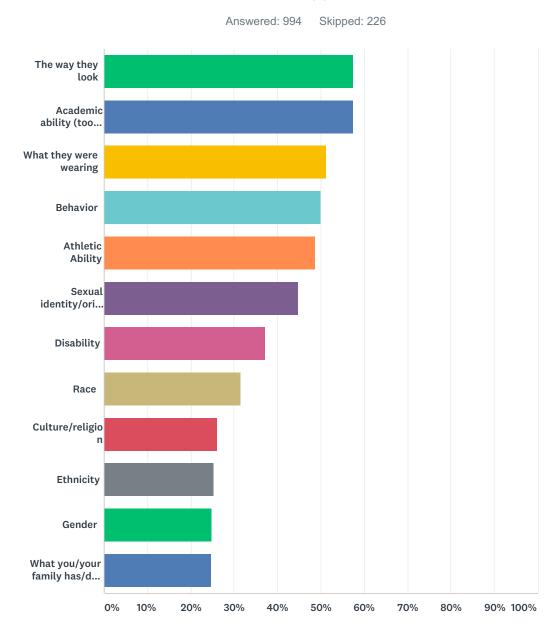
ANSWER CHOICES	RESPONSES	
Strongly agree	55.93% 674	ļ
Disagree	33.61% 405	5
Strongly disagree	10.46% 126	3
TOTAL	1,205	5

# Q38 I have a close trusting relationship with at least one adult at my school to whom I can go with a problem or concern



ANSWER CHOICES	RESPONSES	
Strongly agree	72.27%	373
Disagree	18.46%	223
Strongly disagree	9.27%	112
TOTAL	1,2	208

# Q39 I have seen students being insulted, teased or made fun of or excluded by other students because of the following: (check all that apply)

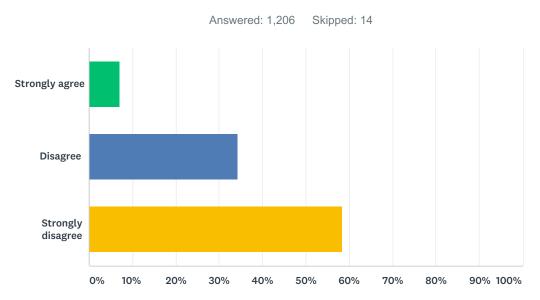


ANSWER CHOICES	RESPONSES	
The way they look	57.44%	571
Academic ability (too smart/not smart)	57.44%	571
What they were wearing	51.31%	510
Behavior	49.90%	496
Athletic Ability	48.69%	484
Sexual identity/orientation	44.77%	445

#### Secondary School Climate Survey

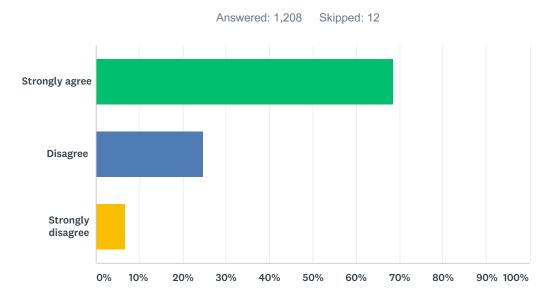
Disability	37.32%	371
Race	31.59%	314
Culture/religion	26.06%	259
Ethnicity	25.25%	251
Gender	24.95%	248
What you/your family has/does not have	24.75%	246
Total Respondents: 994		

## Q40 I have felt threatened or made to feel physically unsafe by an adult at my school



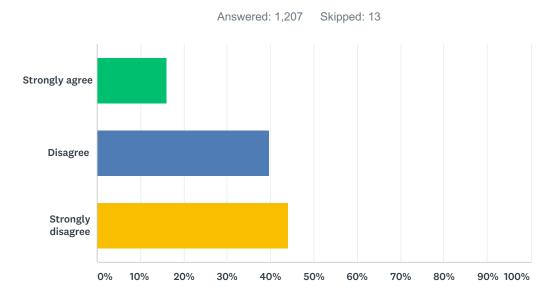
ANSWER CHOICES	RESPONSES	
Strongly agree	7.21%	87
Disagree	34.41% 4	15
Strongly disagree	58.37%	04
TOTAL	1,20	06

#### Q41 I have seen students spread rumors or gossip through social media



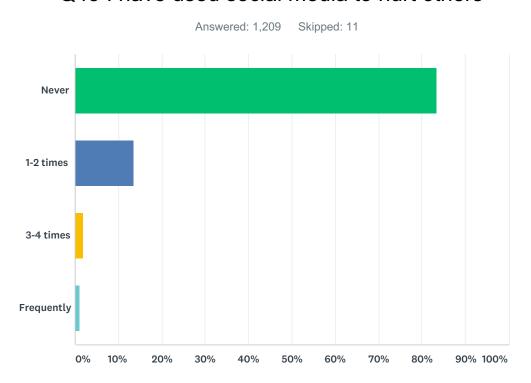
ANSWER CHOICES	RESPONSES	
Strongly agree	68.54%	828
Disagree	24.67%	298
Strongly disagree	6.79%	82
TOTAL		1,208

#### Q42 I have been the target of hurtful communication through social media



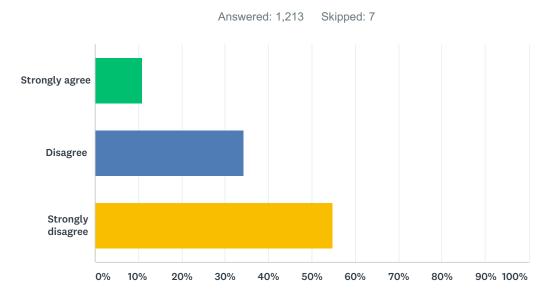
ANSWER CHOICES	RESPONSES	
Strongly agree	16.16%	195
Disagree	39.77%	480
Strongly disagree	44.08%	532
TOTAL		1,207

#### Q43 I have used social media to hurt others



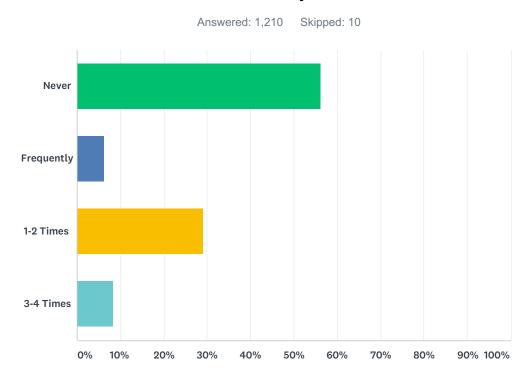
ANSWER CHOICES	RESPONSES	
Never	83.54%	1,010
1-2 times	13.56%	164
3-4 times	1.82%	22
Frequently	1.08%	13
TOTAL		1,209

### Q44 I have been hurt or physically threatened by other students



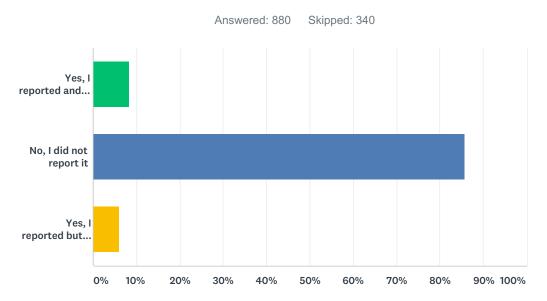
ANSWER CHOICES	RESPONSES	
Strongly agree	10.96%	133
Disagree	34.21%	415
Strongly disagree	54.82%	665
TOTAL		1,213

## Q45 I have been insulted, teased, made fun of, or excluded by other students at my school



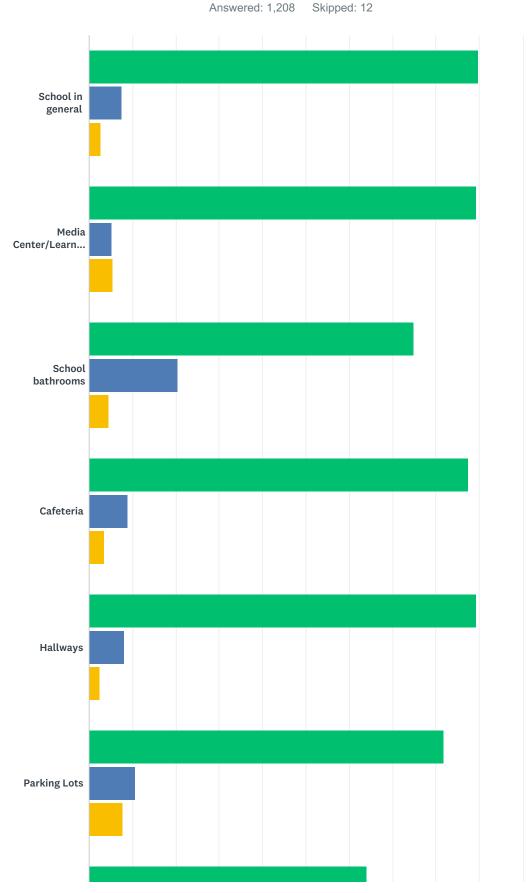
ANSWER CHOICES	RESPONSES	
Never	56.36%	682
Frequently	6.36%	77
1-2 Times	29.01%	351
3-4 Times	8.26%	100
TOTAL		1,210

# Q46 When you were insulted, teased, made fun of, or excluded did you report it?

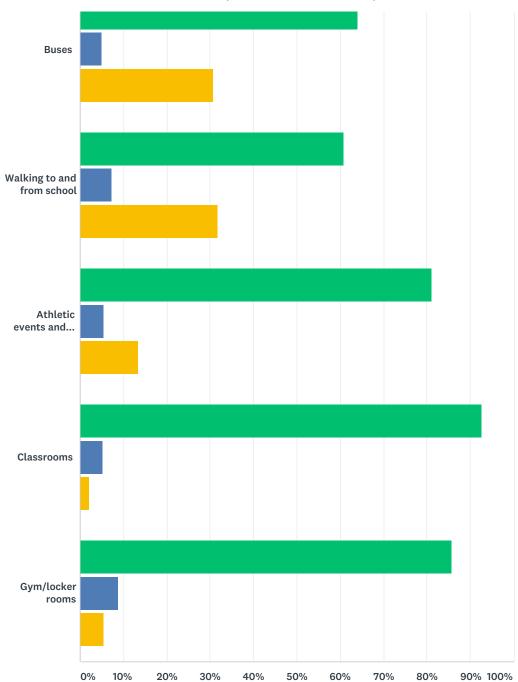


ANSWER CHOICES	RESPONSES	
Yes, I reported and was satisfied with the result	8.30%	73
No, I did not report it	85.68%	754
Yes, I reported but was dissatisfied with the result	6.02%	53
TOTAL		880

#### Q47 I feel physically safe when in the following spaces at school



#### Secondary School Climate Survey



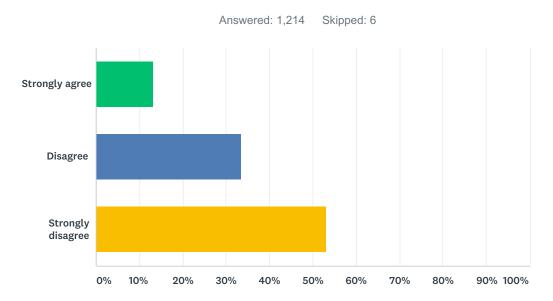
Yes	No	Doesn't apply to me

	YES	NO	DOESN'T APPLY TO ME	TOTAL	WEIGHTED AVERAGE
School in general	89.81% 1,075	7.52% 90	2.67% 32	1,197	1.13
Media Center/Learning Commons	89.36% 1,067	5.28% 63	5.36% 64	1,194	1.16
School bathrooms	74.96% 889	20.49% 243	4.55% 54	1,186	1.30
Cafeteria	87.49% 1,042	8.90% 106	3.61% 43	1,191	1.16

#### Secondary School Climate Survey

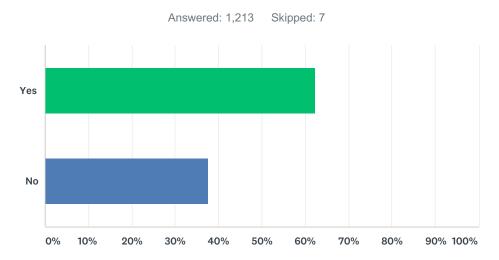
Hallways	89.35%	8.22%	2.43%		
	1,065	98	29	1,192	1.13
Parking Lots	81.73%	10.61%	7.66%		
	971	126	91	1,188	1.26
Buses	64.07%	5.07%	30.85%		
	758	60	365	1,183	1.67
Walking to and from school	60.92%	7.31%	31.76%		
	725	87	378	1,190	1.71
Athletic events and activities	81.19%	5.43%	13.38%		
	971	65	160	1,196	1.32
Classrooms	92.73%	5.18%	2.09%		
	1,109	62	25	1,196	1.09
Gym/locker rooms	85.80%	8.77%	5.43%		
	1,027	105	65	1,197	1.20

### Q48 I have stayed home because I was uncomfortable or felt unsafe at school



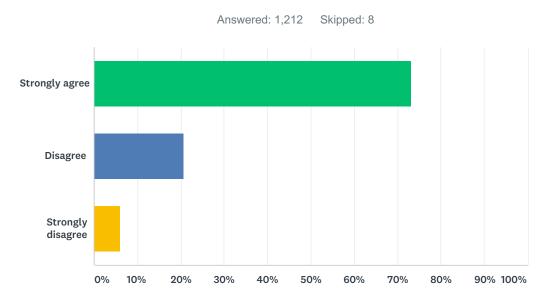
ANSWER CHOICES	RESPONSES	
Strongly agree	13.26%	161
Disagree	33.53%	407
Strongly disagree	53.21%	646
TOTAL		1,214

#### Q49 I know how to report anonymously using the TIPS line



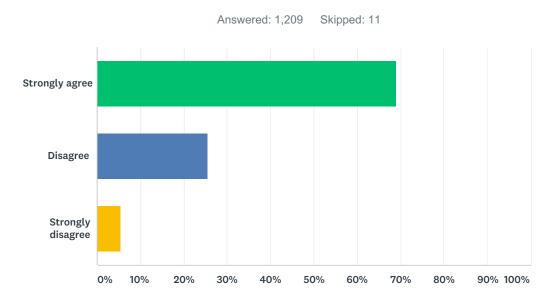
ANSWER CHOICES	RESPONSES	
Yes	62.32%	756
No	37.68%	457
TOTAL		1,213

#### Q50 There are clear consequences for breaking the rules



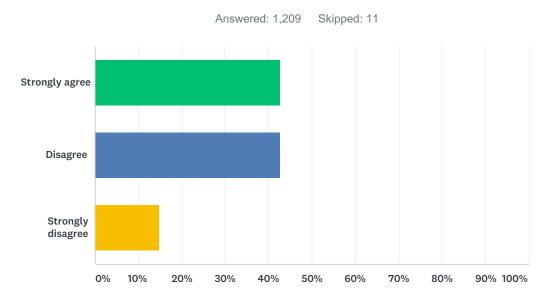
ANSWER CHOICES	RESPONSES
Strongly agree	73.18% 887
Disagree	20.71% 251
Strongly disagree	6.11%
TOTAL	1,212

#### Q51 The school rules for behavior are consistently enforced



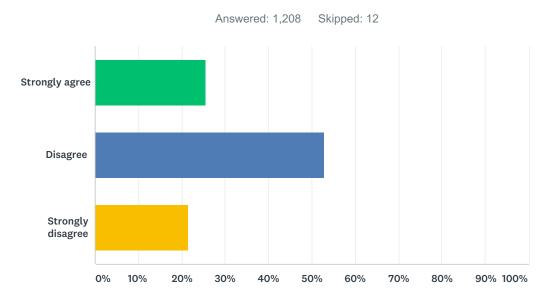
ANSWER CHOICES	RESPONSES	
Strongly agree	68.98%	834
Disagree	25.56%	309
Strongly disagree	5.46%	66
TOTAL		1,209

#### Q52 I am concerned about alcohol and/or drug abuse at my school



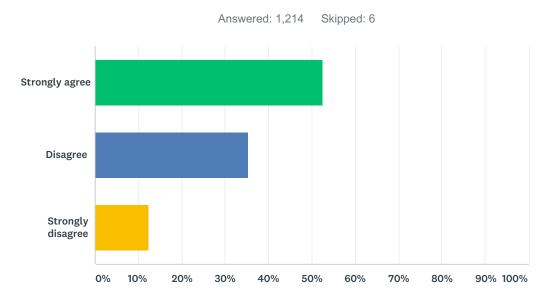
ANSWER CHOICES	RESPONSES	
Strongly agree	42.60%	515
Disagree	42.60%	515
Strongly disagree	14.81%	179
TOTAL		1,209

### Q53 I worry about violence from some students in my school



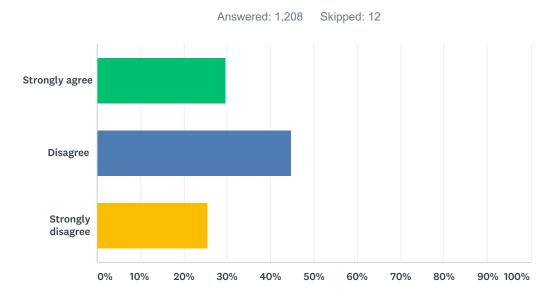
ANSWER CHOICES	RESPONSES	
Strongly agree	25.50%	308
Disagree	52.98%	640
Strongly disagree	21.52%	260
TOTAL		1,208

#### Q54 Adults at my school apply the same rules to all students equally



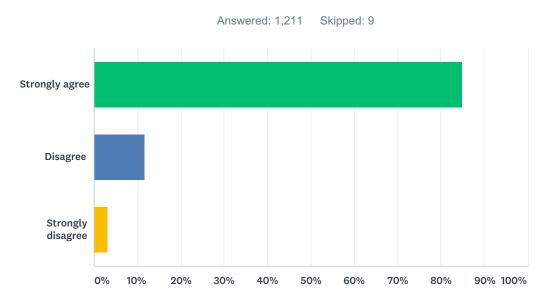
ANSWER CHOICES	RESPONSES
Strongly agree	52.47% 637
Disagree	35.26% 428
Strongly disagree	12.27% 149
TOTAL	1,214

#### Q55 I worry about outsiders committing violence inside my school



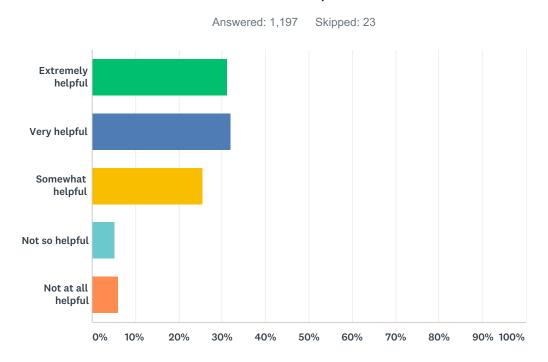
ANSWER CHOICES	RESPONSES	
Strongly agree	29.64%	358
Disagree	44.87%	542
Strongly disagree	25.50%	308
TOTAL		1,208

#### Q56 I feel my school has procedures in place to keep me safe



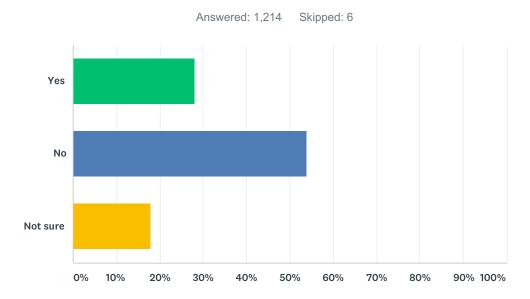
ANSWER CHOICES	RESPONSES	
Strongly agree	84.97%	1,029
Disagree	11.81%	143
Strongly disagree	3.22%	39
TOTAL		1,211

### Q57 Has the Chromebook made learning easier for you? (7th, 9th-12th Grades)



ANSWER CHOICES	RESPONSES	
Extremely helpful	31.27%	343
Very helpful	32.09%	352
Somewhat helpful	25.43%	279
Not so helpful	5.20%	57
Not at all helpful	6.02%	66
TOTAL		1,097

## Q58 While at school I have been taught ways to manage stress (like mindfulness, breathing, yoga, or other stress reducer activities)



ANSWER CHOICES	RESPONSES	
Yes	28.09%	341
No	53.87%	654
Not sure	18.04%	219
TOTAL		1,214