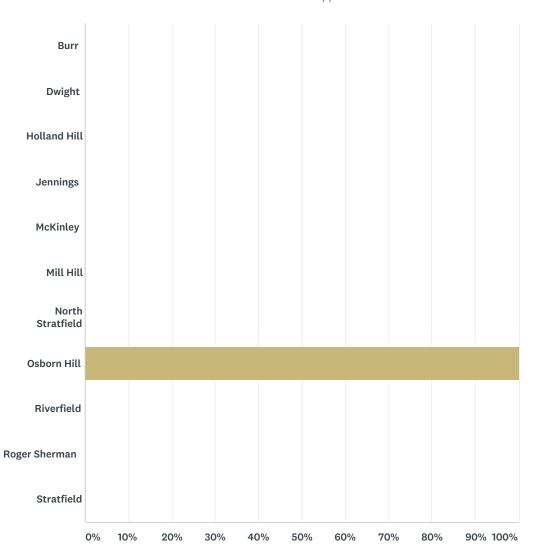


## 2018-2019 Climate Survey Responses

#### **OSBORN HILL STUDENT INPUT**

#### Q1 I attend



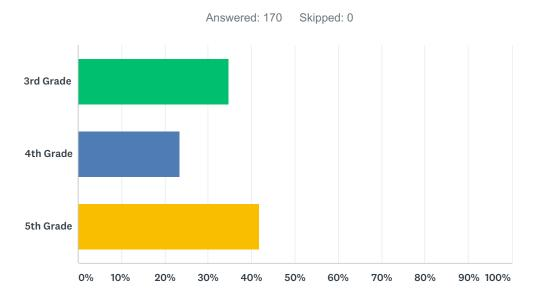


ANSWER CHOICES	RESPONSES	
Burr	0.00%	0
Dwight	0.00%	0
Holland Hill	0.00%	0
Jennings	0.00%	0
McKinley	0.00%	0
Mill Hill	0.00%	0
North Stratfield	0.00%	0
Osborn Hill	100.00%	170
Riverfield	0.00%	0
Roger Sherman	0.00%	0

#### Elementary Student Climate Survey

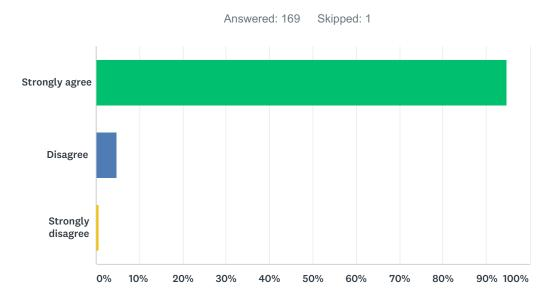
Stratfield	0.00%	0
TOTAL		170

# Q2 My grade in school is...



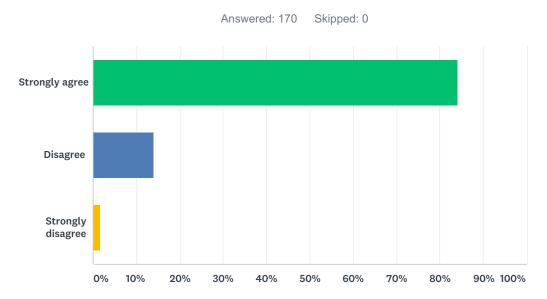
ANSWER CHOICES	RESPONSES	
3rd Grade	34.71%	59
4th Grade	23.53%	40
5th Grade	41.76%	71
TOTAL		170

# Q3 I like my school building.



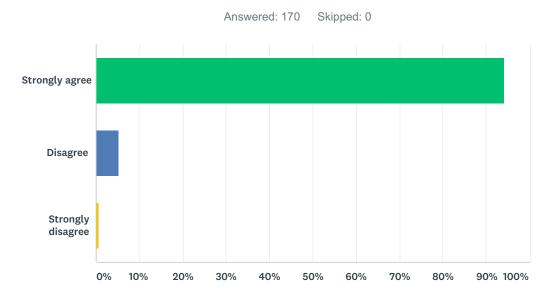
ANSWER CHOICES	RESPONSES	
Strongly agree	94.67%	160
Disagree	4.73%	8
Strongly disagree	0.59%	1
TOTAL		169

# Q4 My school is clean and nice.



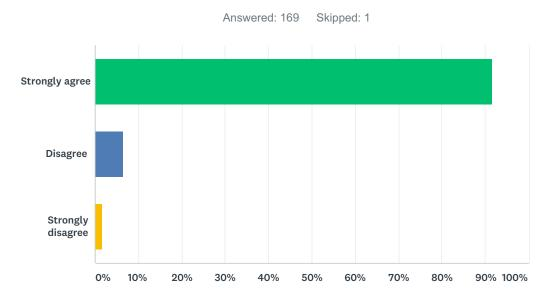
ANSWER CHOICES	RESPONSES	
Strongly agree	84.12%	143
Disagree	14.12%	24
Strongly disagree	1.76%	3
TOTAL		170

## Q5 My school has enough space for teaching, learning, and activities.



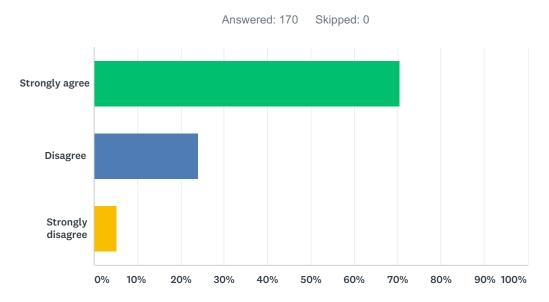
ANSWER CHOICES	RESPONSES	
Strongly agree	94.12%	160
Disagree	5.29%	9
Strongly disagree	0.59%	1
TOTAL		170

## Q6 My school has enough books, supplies, and materials for learning.



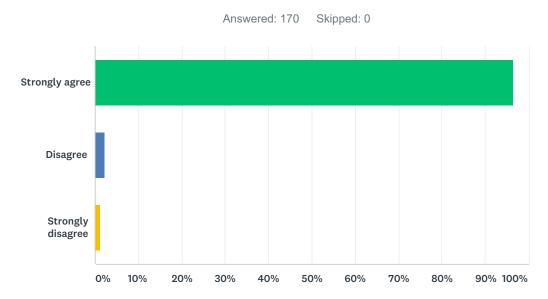
ANSWER CHOICES	RESPONSES	
Strongly agree	91.72%	155
Disagree	6.51%	11
Strongly disagree	1.78%	3
TOTAL	1	169

# Q7 Everyone knows and understands the rules at this school.



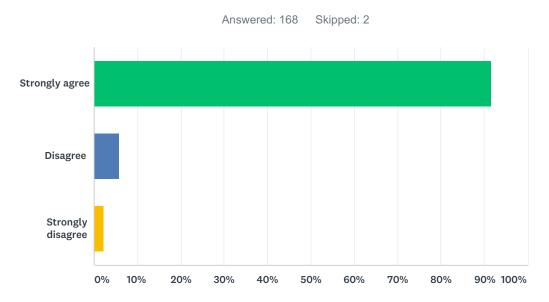
ANSWER CHOICES	RESPONSES	
Strongly agree	70.59%	120
Disagree	24.12%	41
Strongly disagree	5.29%	9
TOTAL		170

# Q8 I feel safe in the Library/Media Center



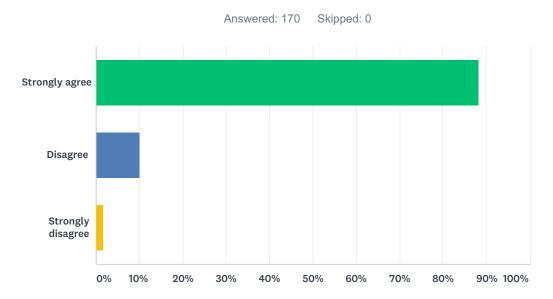
ANSWER CHOICES	RESPONSES	
Strongly agree	96.47%	164
Disagree	2.35%	4
Strongly disagree	1.18%	2
TOTAL		170

### Q9 There are consequences for breaking the rules at this school.



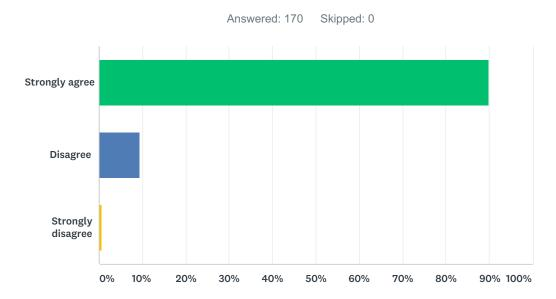
ANSWER CHOICES	RESPONSES	
Strongly agree	91.67%	154
Disagree	5.95%	10
Strongly disagree	2.38%	4
TOTAL		168

## Q10 The consequences for breaking the rules are fair at my school.



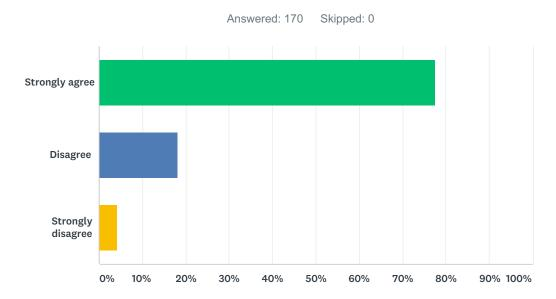
ANSWER CHOICES	RESPONSES	
Strongly agree	88.24%	150
Disagree	10.00%	17
Strongly disagree	1.76%	3
TOTAL		170

#### Q11 I feel safe in the cafeteria.



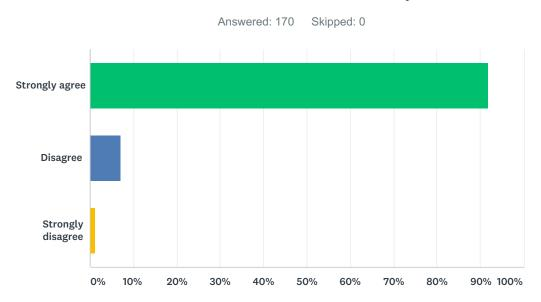
ANSWER CHOICES	RESPONSES	
Strongly agree	90.00%	153
Disagree	9.41%	16
Strongly disagree	0.59%	1
TOTAL		170

#### Q12 I feel safe in the bathrooms.



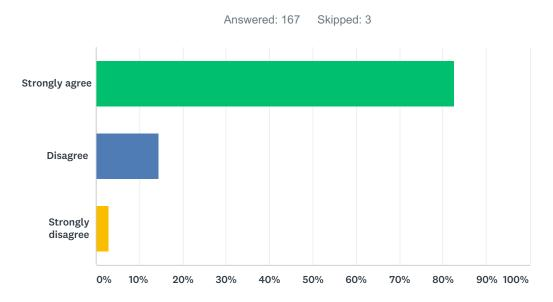
ANSWER CHOICES	RESPONSES	
Strongly agree	77.65%	132
Disagree	18.24%	31
Strongly disagree	4.12%	7
TOTAL		170

# Q13 I feel safe in the hallways.



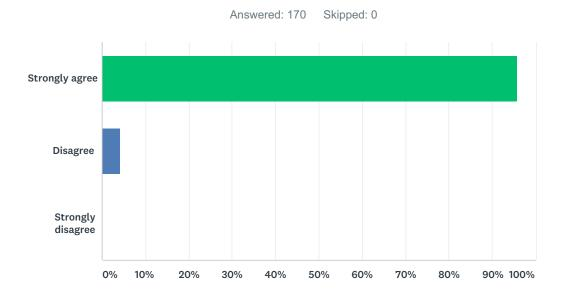
ANSWER CHOICES	RESPONSES	
Strongly agree	91.76%	156
Disagree	7.06%	12
Strongly disagree	1.18%	2
TOTAL		170

#### Q14 I feel safe on the bus.



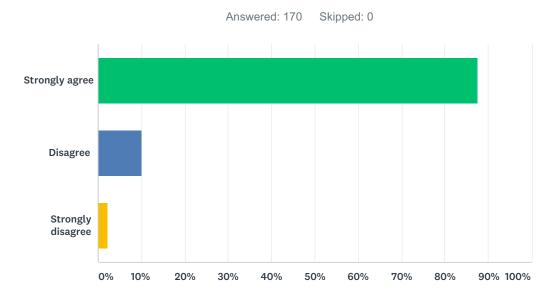
ANSWER CHOICES	RESPONSES	
Strongly agree	82.63%	138
Disagree	14.37%	24
Strongly disagree	2.99%	5
TOTAL		167

## Q15 I feel safe at PE.



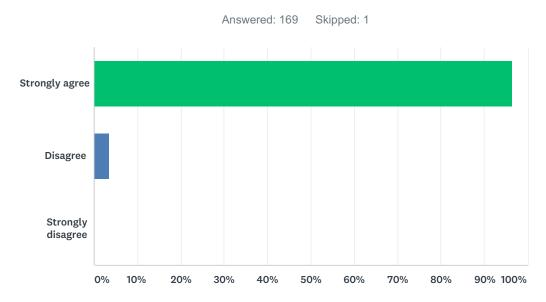
ANSWER CHOICES	RESPONSES	
Strongly agree	95.88%	163
Disagree	4.12%	7
Strongly disagree	0.00%	0
TOTAL		170

#### Q16 I feel safe at recess.



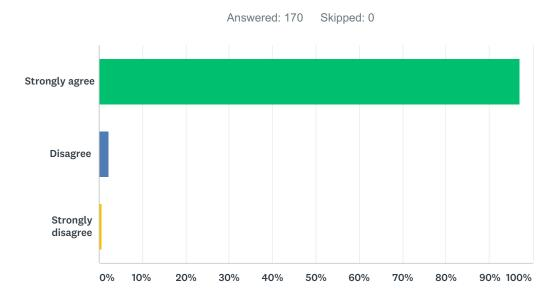
ANSWER CHOICES	RESPONSES	
Strongly agree	87.65%	149
Disagree	10.00%	17
Strongly disagree	2.35%	4
TOTAL		170

# Q17 I feel safe in my classroom.



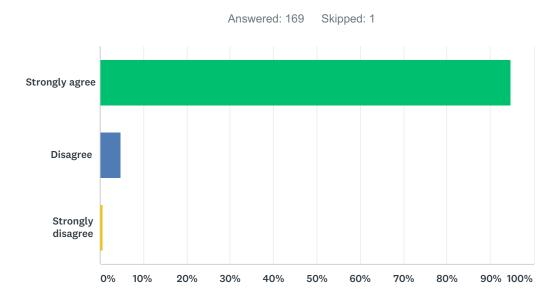
ANSWER CHOICES	RESPONSES	
Strongly agree	96.45%	163
Disagree	3.55%	6
Strongly disagree	0.00%	0
TOTAL		169

#### Q18 I feel safe in Art.



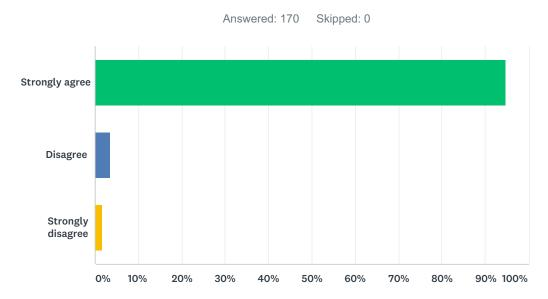
ANSWER CHOICES	RESPONSES	
Strongly agree	97.06%	165
Disagree	2.35%	4
Strongly disagree	0.59%	1
TOTAL		170

#### Q19 I feel safe at Music.



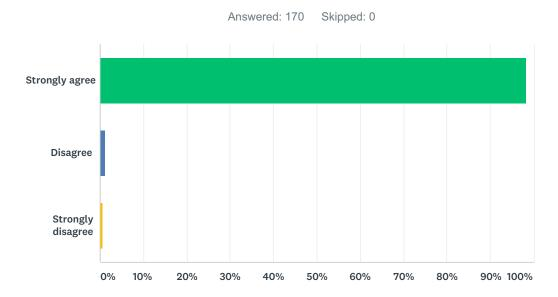
ANSWER CHOICES	RESPONSES	
Strongly agree	94.67%	160
Disagree	4.73%	8
Strongly disagree	0.59%	1
TOTAL		169

# Q20 I feel like I belong at this school.



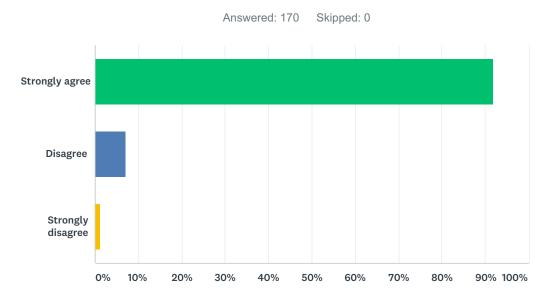
ANSWER CHOICES	RESPONSES	
Strongly agree	94.71%	161
Disagree	3.53%	6
Strongly disagree	1.76%	3
TOTAL		170

#### Q21 I have friends at this school.



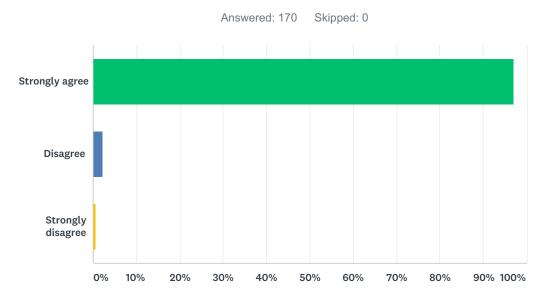
ANSWER CHOICES	RESPONSES	
Strongly agree	98.24%	167
Disagree	1.18%	2
Strongly disagree	0.59%	1
TOTAL		170

## Q22 In my classroom, my teacher uses technology to help me learn.



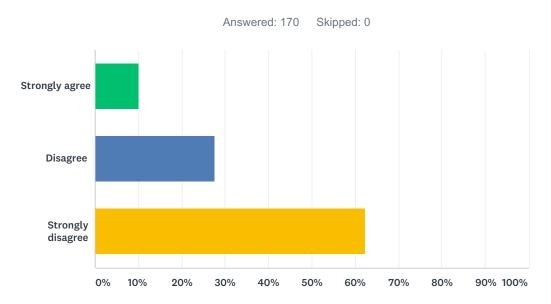
ANSWER CHOICES	RESPONSES	
Strongly agree	91.76% 156	3
Disagree	7.06%	2
Strongly disagree	1.18%	2
TOTAL	170	)

## Q23 Teachers and adults at my school teach us to be kind and nice.



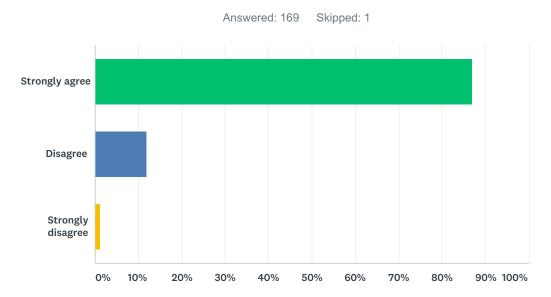
ANSWER CHOICES	RESPONSES
Strongly agree	97.06% 165
Disagree	2.35% 4
Strongly disagree	0.59% 1
TOTAL	170

# Q24 I have seen teachers and adults at my school being mean to each other.



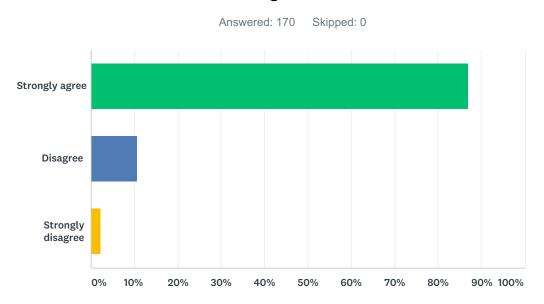
ANSWER CHOICES	RESPONSES	
Strongly agree	10.00%	17
Disagree	27.65%	47
Strongly disagree	62.35%	106
TOTAL		170

# Q25 When I do a good job, my teacher tells me.



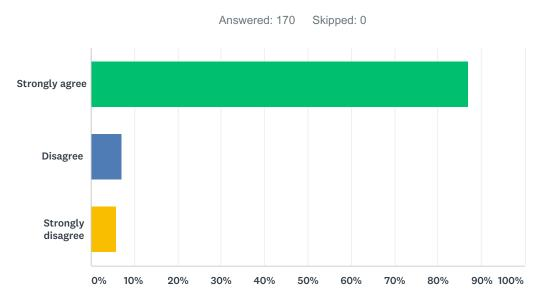
ANSWER CHOICES	RESPONSES	
Strongly agree	86.98%	147
Disagree	11.83%	20
Strongly disagree	1.18%	2
TOTAL		169

# Q26 Teachers and adults at my school help students when others are being mean.



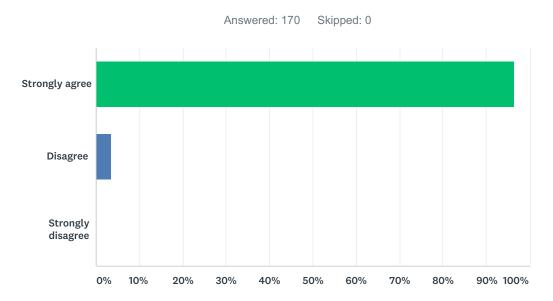
ANSWER CHOICES	RESPONSES	
Strongly agree	87.06%	148
Disagree	10.59%	18
Strongly disagree	2.35%	4
TOTAL		170

# Q27 There is at least one adult at my school that I can talk to when I have a problem or concern.



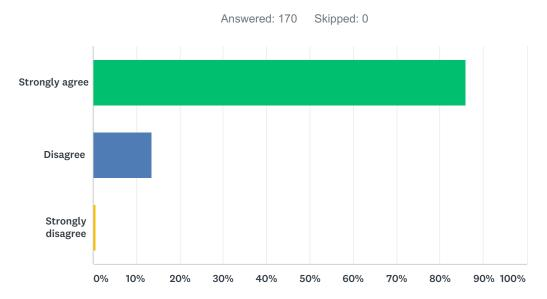
ANSWER CHOICES	RESPONSES	
Strongly agree	87.06%	148
Disagree	7.06%	12
Strongly disagree	5.88%	10
TOTAL		170

# Q28 Teachers at my school encourage students to do their personal best.



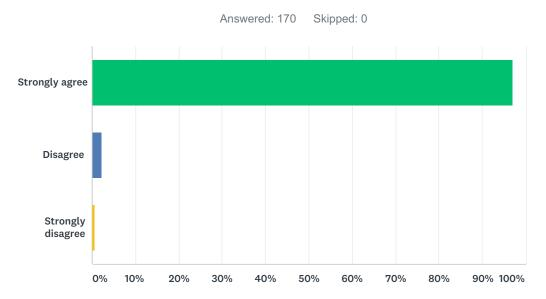
ANSWER CHOICES	RESPONSES	
Strongly agree	96.47%	164
Disagree	3.53%	6
Strongly disagree	0.00%	0
TOTAL		170

## Q29 My teachers notice when I need help.



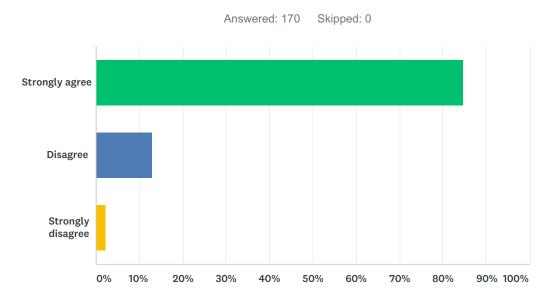
ANSWER CHOICES	RESPONSES	
Strongly agree	85.88%	146
Disagree	13.53%	23
Strongly disagree	0.59%	1
TOTAL		170

## Q30 Teachers and adults at my school care about me.



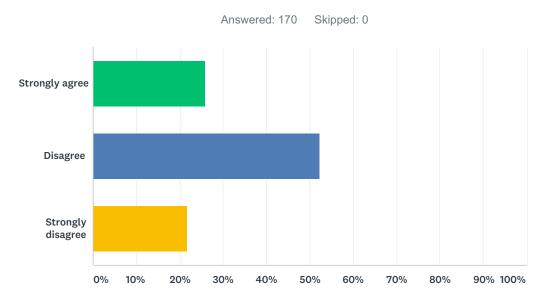
ANSWER CHOICES	RESPONSES	
Strongly agree	97.06%	165
Disagree	2.35%	4
Strongly disagree	0.59%	1
TOTAL		170

# Q31 Students at my school treat each other with kindness.



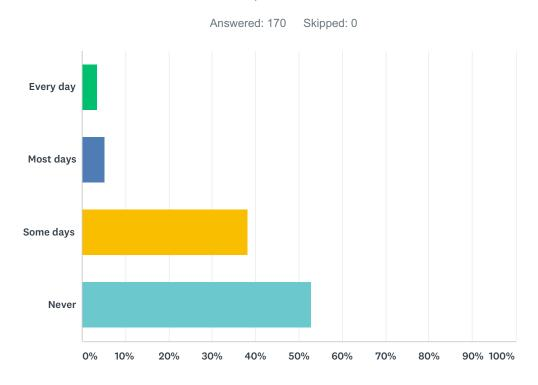
ANSWER CHOICES	RESPONSES	
Strongly agree	84.71%	144
Disagree	12.94%	22
Strongly disagree	2.35%	4
TOTAL		170

# Q32 Students at my school are mean to each other.



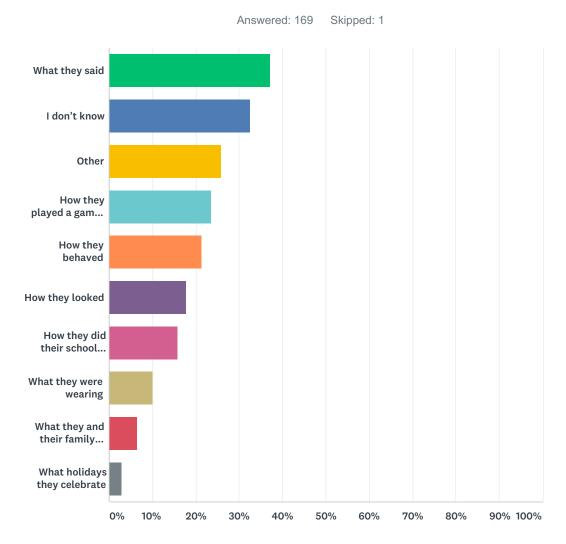
ANSWER CHOICES	RESPONSES	
Strongly agree	25.88%	44
Disagree	52.35%	89
Strongly disagree	21.76%	37
TOTAL		170

# Q33 When I am at school I am teased, picked on, made fun of, called names, or left out.



ANSWER CHOICES	RESPONSES	
Every day	3.53%	6
Most days	5.29%	9
Some days	38.24%	65
Never	52.94%	90
TOTAL		170

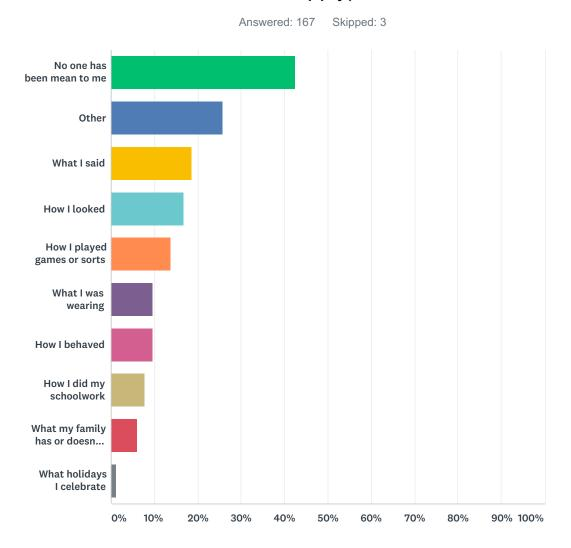
# Q34 I have seen students being mean to each other because of the following (check all that apply).



ANSWER CHOICES	RESPONSES	
What they said	37.28%	63
I don't know	32.54%	55
Other	26.04%	44
How they played a game or sports	23.67%	40
How they behaved	21.30%	36
How they looked	17.75%	30
How they did their school work	15.98%	27
What they were wearing	10.06%	17
What they and their family have or don't have	6.51%	11
What holidays they celebrate	2.96%	5

Total Respondents: 169

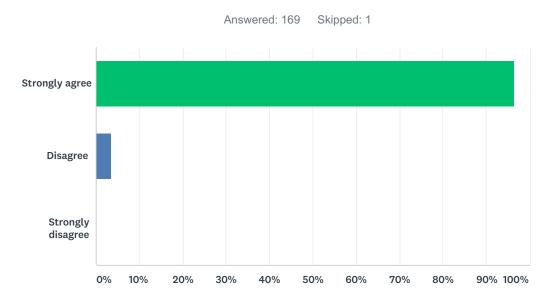
# Q35 Students have been mean to me because of the following (check all that apply).



ANSWER CHOICES	RESPONSES	
No one has been mean to me	42.51%	71
Other	25.75%	43
What I said	18.56%	31
How I looked	16.77%	28
How I played games or sorts	13.77%	23
What I was wearing	9.58%	16
How I behaved	9.58%	16
How I did my schoolwork	7.78%	13
What my family has or doesn't have	5.99%	10
What holidays I celebrate	1.20%	2

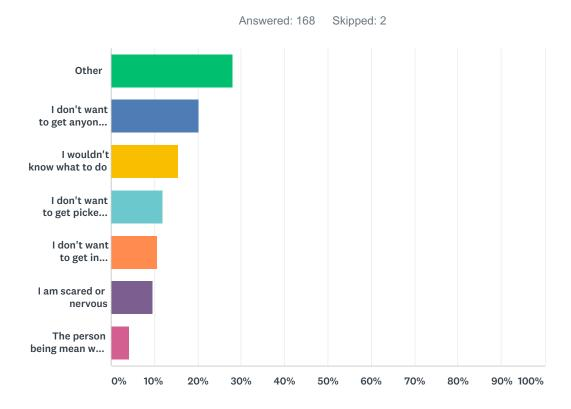
Total Respondents: 167

### Q36 If I see students being mean to another student, I help.



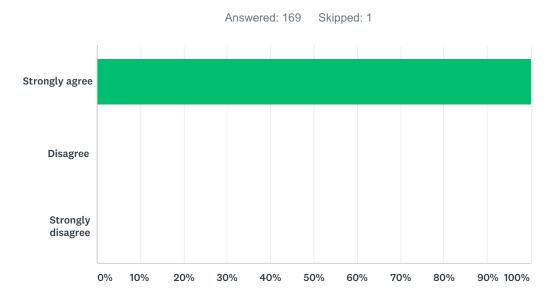
ANSWER CHOICES	RESPONSES	
Strongly agree	96.45%	163
Disagree	3.55%	6
Strongly disagree	0.00%	0
TOTAL		169

## Q37 If you would not help a student being picked on, why not?



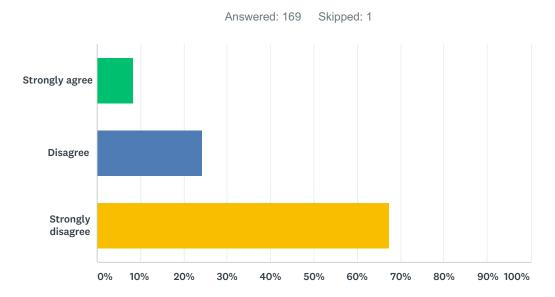
ANSWER CHOICES	RESPONSES	
Other	27.98%	47
I don't want to get anyone else in trouble	20.24%	34
I wouldn't know what to do	15.48%	26
I don't want to get picked on too	11.90%	20
I don't want to get in trouble	10.71%	18
I am scared or nervous	9.52%	16
The person being mean was my friend	4.17%	7
TOTAL		168

## Q38 Parents at my school respect the teachers and adults



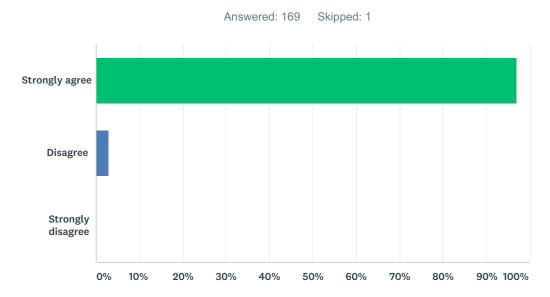
ANSWER CHOICES	RESPONSES	
Strongly agree	100.00%	169
Disagree	0.00%	0
Strongly disagree	0.00%	0
TOTAL		169

## Q39 I have seen parents being mean to each other at my school



ANSWER CHOICES	RESPONSES	
Strongly agree	8.28%	14
Disagree	24.26%	41
Strongly disagree	67.46%	114
TOTAL		169

# Q40 Parents at my school treat each other kindly



ANSWER CHOICES	RESPONSES	
Strongly agree	97.04%	164
Disagree	2.96%	5
Strongly disagree	0.00%	0
TOTAL		169