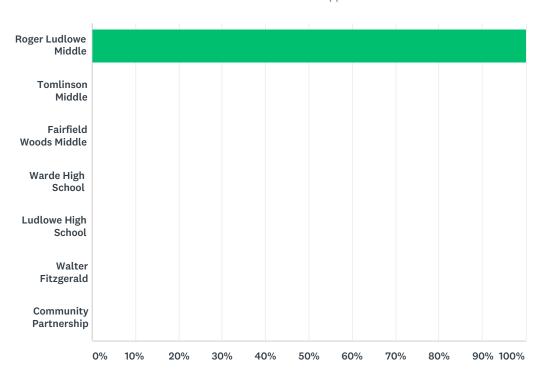


### 2018-2019 Climate Survey Responses

#### ROGER LUDLOWE MS STUDENT INPUT

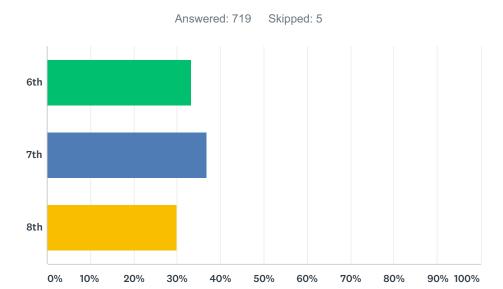
### Q1 I attend the following school.





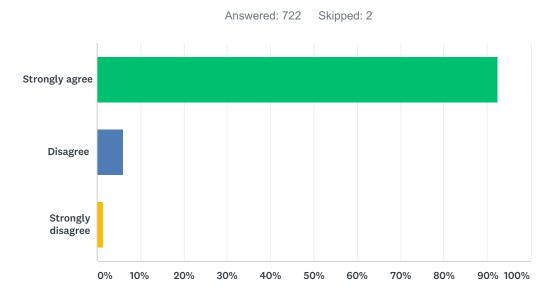
ANSWER CHOICES	RESPONSES	
Roger Ludlowe Middle	100.00%	724
Tomlinson Middle	0.00%	0
Fairfield Woods Middle	0.00%	0
Warde High School	0.00%	0
Ludlowe High School	0.00%	0
Walter Fitzgerald	0.00%	0
Community Partnership	0.00%	0
TOTAL		724

### **Q2** Current Grade



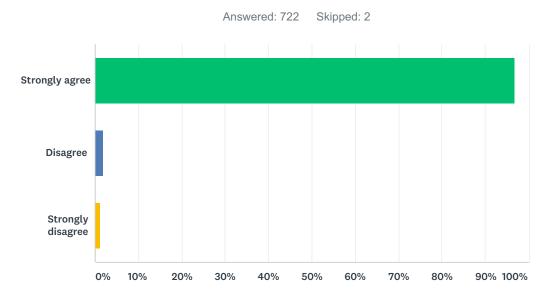
ANSWER CHOICES	RESPONSES	
6th	33.33%	235
7th	36.74%	259
8th	29.93%	211
TOTAL		705

## Q3 I like my school



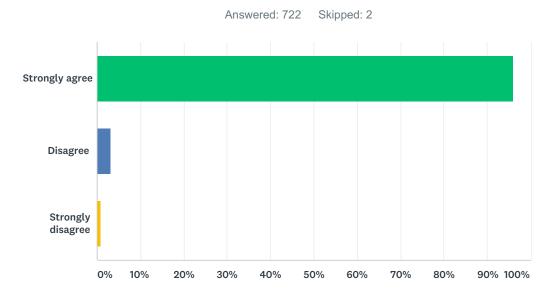
ANSWER CHOICES	RESPONSES	
Strongly agree	92.38%	667
Disagree	6.09%	44
Strongly disagree	1.52%	11
TOTAL		722

## Q4 I like my school building



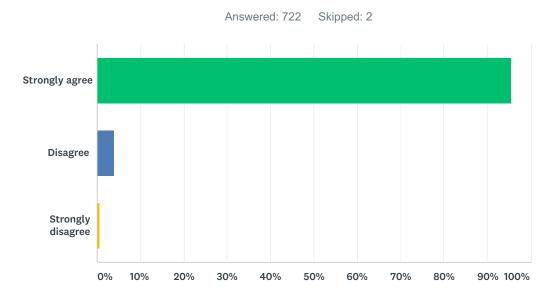
ANSWER CHOICES	RESPONSES	
Strongly agree	96.95%	700
Disagree	1.80%	13
Strongly disagree	1.25%	9
TOTAL		722

### Q5 My school has enough space for teaching, studying and activities



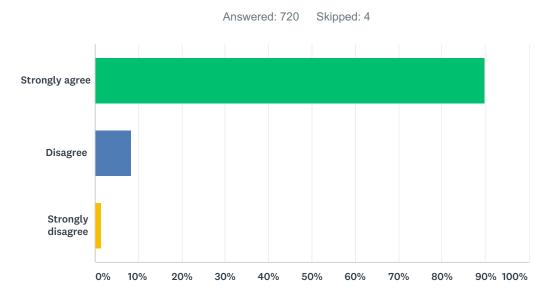
ANSWER CHOICES	RESPONSES	
Strongly agree	95.98%	693
Disagree	3.19%	23
Strongly disagree	0.83%	6
TOTAL		722

### Q6 I have sufficient access to computers and technology at my school



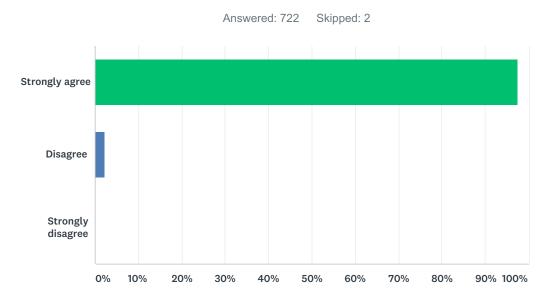
ANSWER CHOICES	RESPONSES	
Strongly agree	95.57%	690
Disagree	3.88%	28
Strongly disagree	0.55%	4
TOTAL		722

## Q7 My school is kept clean and well maintained



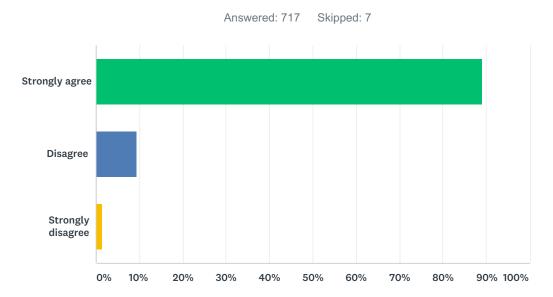
ANSWER CHOICES	RESPONSES	
Strongly agree	90.00%	648
Disagree	8.47%	61
Strongly disagree	1.53%	11
TOTAL		720

# Q8 My school has adequate resources for learning (books, supplies, materials, etc)



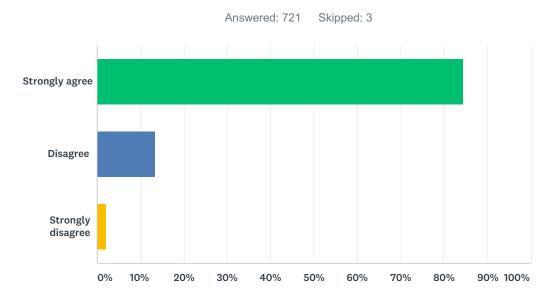
ANSWER CHOICES	RESPONSES	
Strongly agree	97.51%	704
Disagree	2.22%	16
Strongly disagree	0.28%	2
TOTAL		722

# Q9 There are high expectations for learning at my school



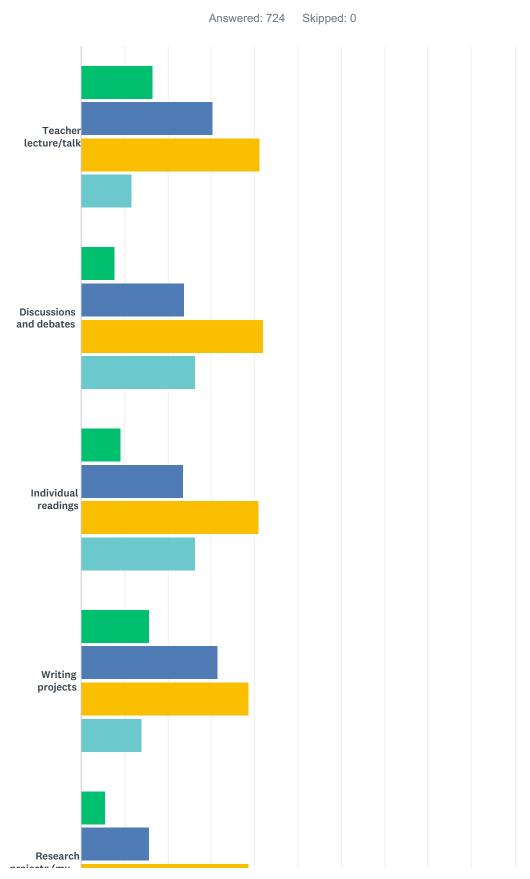
ANSWER CHOICES	RESPONSES	
Strongly agree	89.12%	639
Disagree	9.34%	67
Strongly disagree	1.53%	11
TOTAL		717

### Q10 There are high expectations for teaching at my school

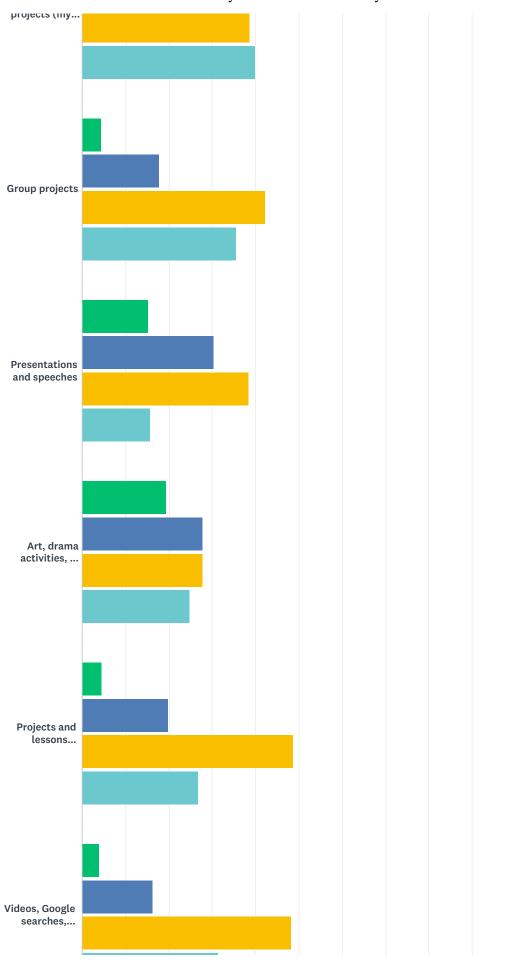


ANSWER CHOICES	RESPONSES	
Strongly agree	84.60%	610
Disagree	13.31%	96
Strongly disagree	2.08%	15
TOTAL		721

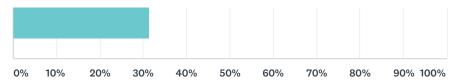
# Q11 How much do each of the classroom activities and approach to assignments interest or engage you



#### Secondary School Climate Survey



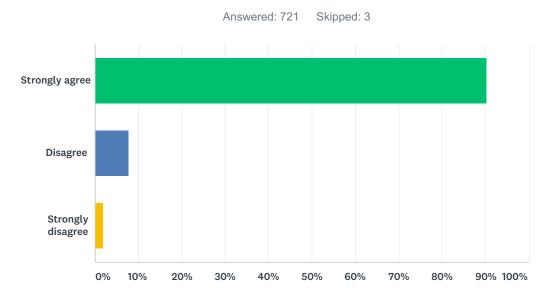
#### Secondary School Climate Survey



Not at all Very little Some Very	much
----------------------------------	------

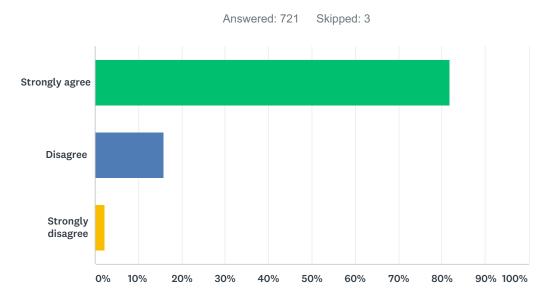
	NOT AT ALL	VERY LITTLE	SOME	VERY MUCH	TOTAL
Teacher lecture/talk	16.55%	30.43%	41.23%	11.78%	
	118	217	294	84	713
Discussions and debates	7.64%	23.89%	42.08%	26.39%	
	55	172	303	190	720
Individual readings	9.13%	23.54%	40.94%	26.39%	
	64	165	287	185	701
Writing projects	15.69%	31.53%	38.80%	13.98%	
	110	221	272	98	701
Research projects (my choice to present the way I want)	5.69%	15.69%	38.75%	39.86%	
	41	113	279	287	720
Group projects	4.45%	17.80%	42.28%	35.47%	
	32	128	304	255	719
Presentations and speeches	15.34%	30.40%	38.49%	15.77%	
	108	214	271	111	704
Art, drama activities, and role plays	19.55%	27.79%	27.79%	24.86%	
	140	199	199	178	716
Projects and lessons involving technology presentations	4.58%	19.83%	48.82%	26.77%	
	33	143	352	193	721
Videos, Google searches, websites	4.02%	16.23%	48.40%	31.35%	
-	29	117	349	226	721

## Q12 I feel like I belong at my school



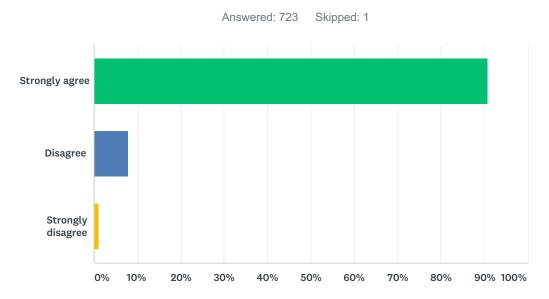
ANSWER CHOICES	RESPONSES	
Strongly agree	90.29%	651
Disagree	7.77%	56
Strongly disagree	1.94%	14
TOTAL		721

### Q13 I have opportunities to express myself at school



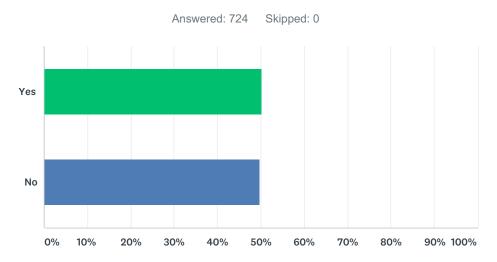
ANSWER CHOICES	RESPONSES	
Strongly agree	81.83%	590
Disagree	15.81%	114
Strongly disagree	2.36%	17
TOTAL		721

# Q14 Students have many opportunities in my school to get involved in sports, clubs, and other school activities outside of class



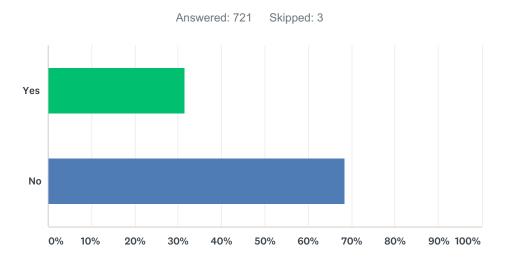
ANSWER CHOICES	RESPONSES	
Strongly agree	90.87%	657
Disagree	8.02%	58
Strongly disagree	1.11%	8
TOTAL		723

# Q15 I am involved in an after or before school club or activity



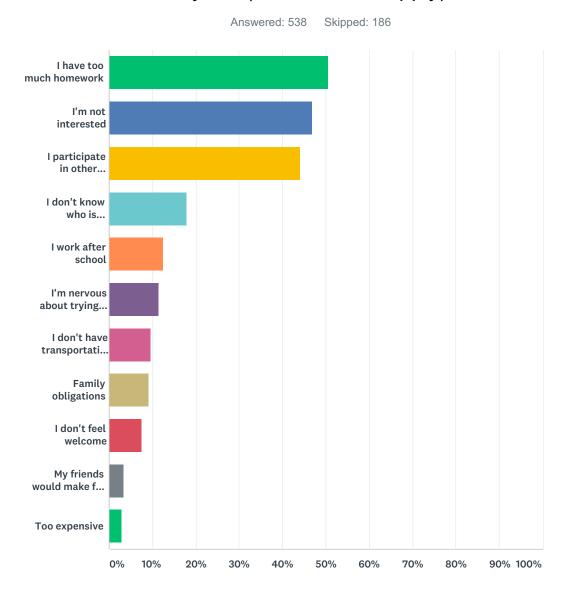
ANSWER CHOICES	RESPONSES	
Yes	50.14%	363
No	49.86%	361
TOTAL		724

### Q16 I am involved in athletics at school



ANSWER CHOICES	RESPONSES	
Yes	31.62%	228
No	68.38%	493
TOTAL		721

# Q17 If you do not participate in clubs, activities, or athletics after school, why not (check all that apply)

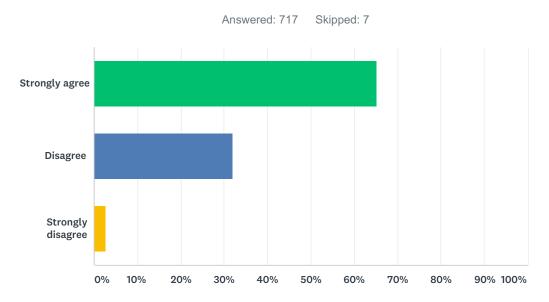


ANSWER CHOICES	RESPONSES	
I have too much homework	50.56%	272
I'm not interested	46.84%	252
I participate in other community activities	44.05%	237
I don't know who is participating	18.03%	97
I work after school	12.45%	67
I'm nervous about trying new things	11.52%	62
I don't have transportation to get home	9.67%	52
Family obligations	9.29%	50
I don't feel welcome	7.43%	40

#### Secondary School Climate Survey

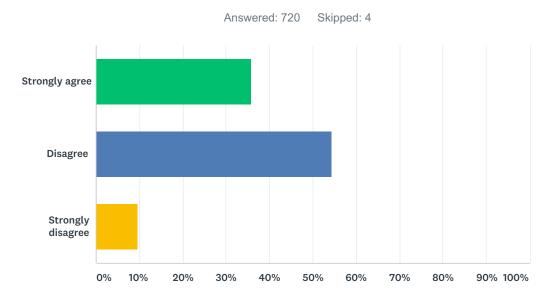
My friends would make fun of me	3.35%	18
Too expensive	2.97%	16
Total Respondents: 538		

### Q18 Students at my school do their best, even when work is challenging



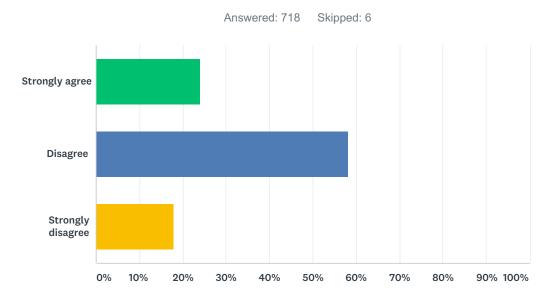
ANSWER CHOICES	RESPONSES	
Strongly agree	65.27%	468
Disagree	32.08%	230
Strongly disagree	2.65%	19
TOTAL		717

### Q19 Students at my school do all their homework



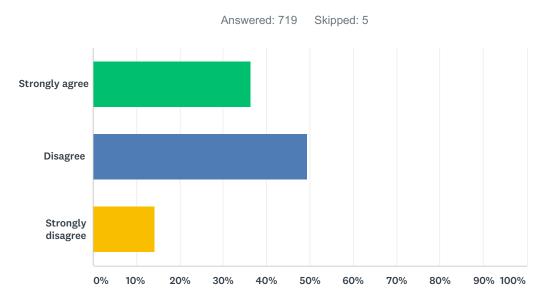
ANSWER CHOICES	RESPONSES	
Strongly agree	35.83%	258
Disagree	54.44%	392
Strongly disagree	9.72%	70
TOTAL		720

## Q20 Students at my school think it is OK to cheat



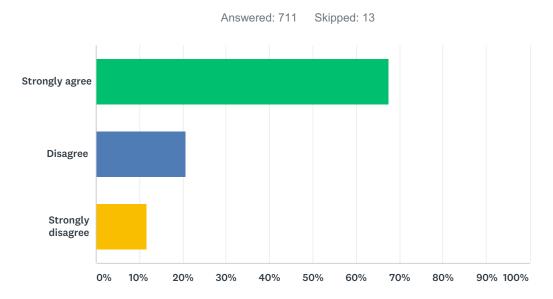
ANSWER CHOICES	RESPONSES	
Strongly agree	23.96%	172
Disagree	58.08%	417
Strongly disagree	17.97%	129
TOTAL		718

# Q21 Students at my school think it is OK to cheat if other students are cheating



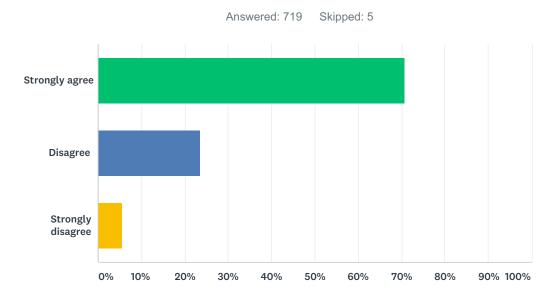
ANSWER CHOICES	RESPONSES	
Strongly agree	36.30%	261
Disagree	49.37%	355
Strongly disagree	14.33%	103
TOTAL		719

### Q22 I have gone for extra help with my teachers outside of class time



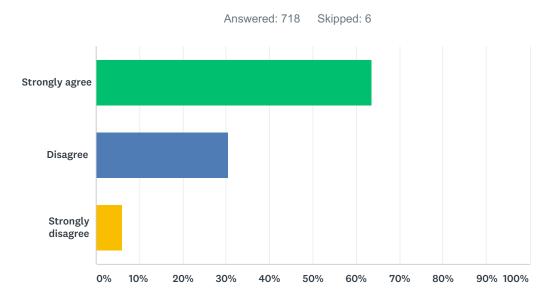
ANSWER CHOICES	RESPONSES	
Strongly agree	67.51%	480
Disagree	20.82%	148
Strongly disagree	11.67%	83
TOTAL		711

### Q23 Students at my school treat each other with courtesy and respect



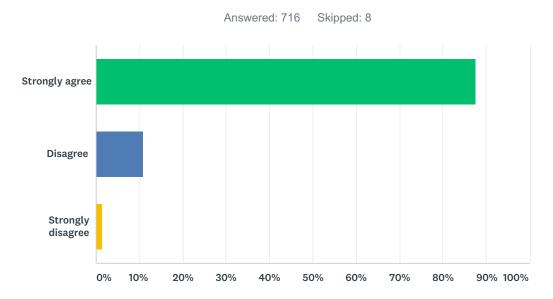
ANSWER CHOICES	RESPONSES	
Strongly agree	70.65%	508
Disagree	23.64%	170
Strongly disagree	5.70%	41
TOTAL		719

# Q24 Students at my school are well behaved



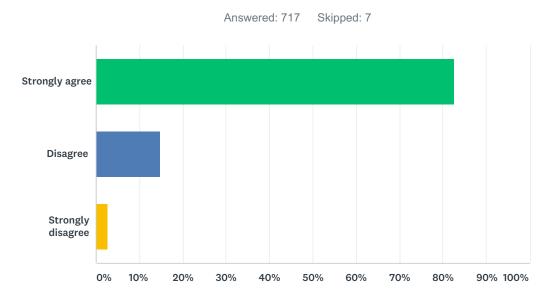
ANSWER CHOICES	RESPONSES	
Strongly agree	63.51%	456
Disagree	30.50%	219
Strongly disagree	5.99%	43
TOTAL		718

# Q25 Students at my school help each other when asked



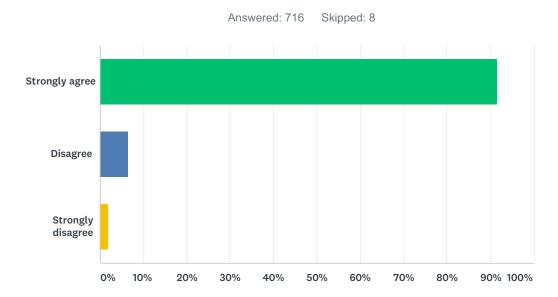
ANSWER CHOICES	RESPONSES	
Strongly agree	87.57%	627
Disagree	10.89%	78
Strongly disagree	1.54%	11
TOTAL		716

# Q26 Students at my school respect differences in other students



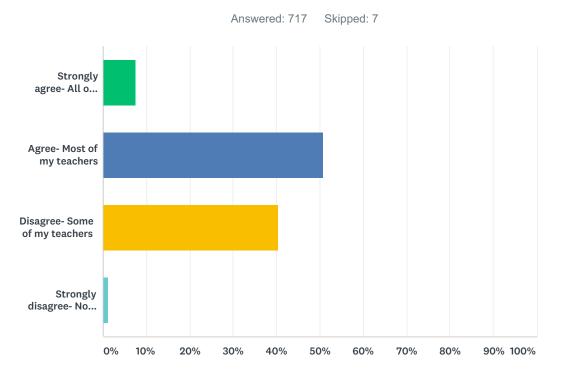
ANSWER CHOICES	RESPONSES	
Strongly agree	82.57%	592
Disagree	14.78%	106
Strongly disagree	2.65%	19
TOTAL		717

#### Q27 I would recommend this school to others



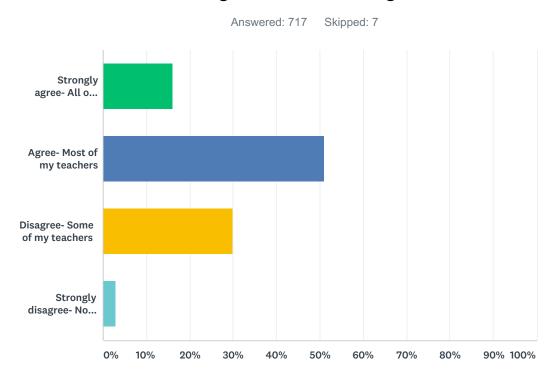
ANSWER CHOICES	RESPONSES	
Strongly agree	91.62%	656
Disagree	6.42%	46
Strongly disagree	1.96%	14
TOTAL		716

### Q28 My teachers make learning interesting



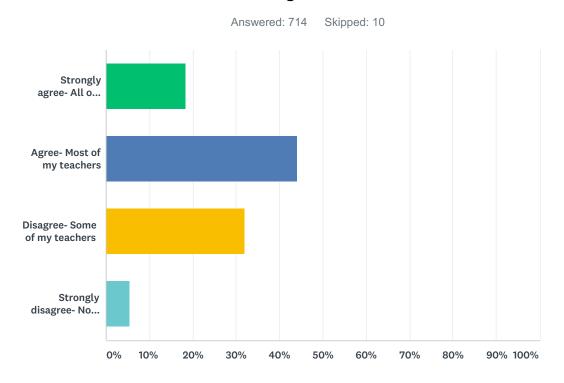
ANSWER CHOICES	RESPONSES	
Strongly agree- All of my teachers	7.53%	54
Agree- Most of my teachers	50.91%	365
Disagree- Some of my teachers	40.31%	289
Strongly disagree- None of my teachers	1.26%	9
TOTAL		717

# Q29 My teachers encourage students to take risks and share their ideas about things we are learning in class



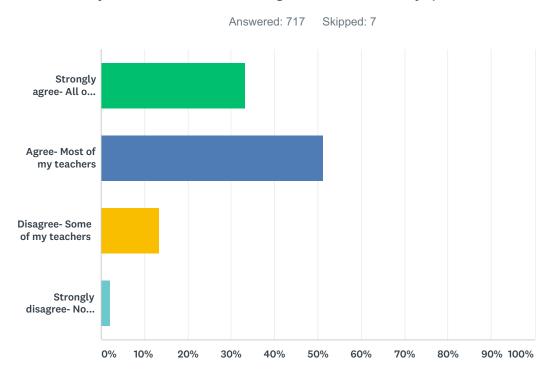
ANSWER CHOICES	RESPONSES	
Strongly agree- All of my teachers	16.18%	116
Agree- Most of my teachers	51.05%	366
Disagree- Some of my teachers	29.85%	214
Strongly disagree- None of my teachers	2.93%	21
TOTAL		717

# Q30 My teachers help me improve my work if I do poorly on an assignment



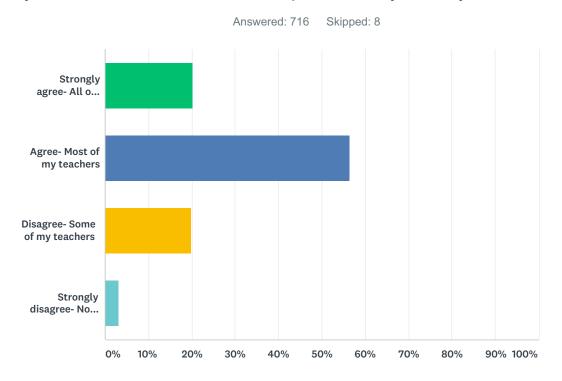
ANSWER CHOICES	RESPONSES	
Strongly agree- All of my teachers	18.49%	132
Agree- Most of my teachers	44.12%	315
Disagree- Some of my teachers	31.93%	228
Strongly disagree- None of my teachers	5.46%	39
TOTAL		714

### Q31 My teachers challenge me to do my personal best



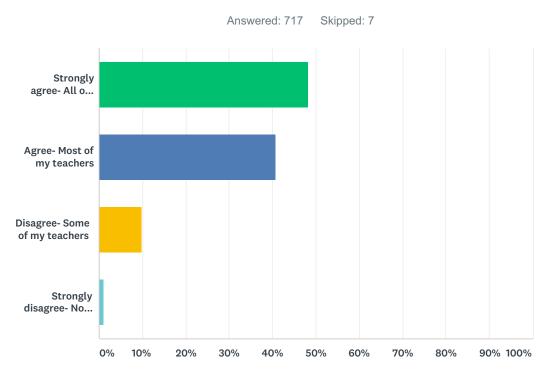
ANSWER CHOICES	RESPONSES	
Strongly agree- All of my teachers	33.33%	239
Agree- Most of my teachers	51.19%	367
Disagree- Some of my teachers	13.39%	96
Strongly disagree- None of my teachers	2.09%	15
TOTAL		717

### Q32 My teachers communicate important day-to-day information to me



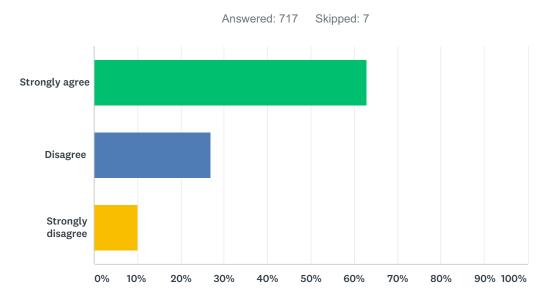
ANSWER CHOICES	RESPONSES	
Strongly agree- All of my teachers	20.25%	145
Agree- Most of my teachers	56.56%	405
Disagree- Some of my teachers	19.97%	143
Strongly disagree- None of my teachers	3.21%	23
TOTAL		716

#### Q33 My teachers listen to me when I speak in class



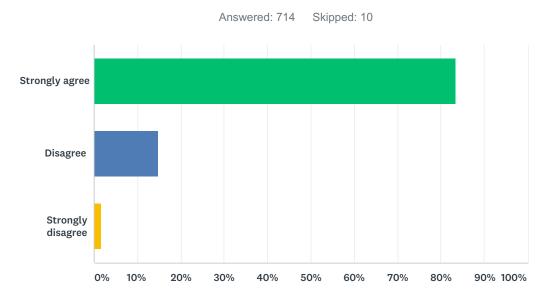
ANSWER CHOICES	RESPONSES	
Strongly agree- All of my teachers	48.26%	346
Agree- Most of my teachers	40.86%	293
Disagree- Some of my teachers	9.76%	70
Strongly disagree- None of my teachers	1.12%	8
TOTAL		717

### Q34 I can talk to my teachers about problems or concerns



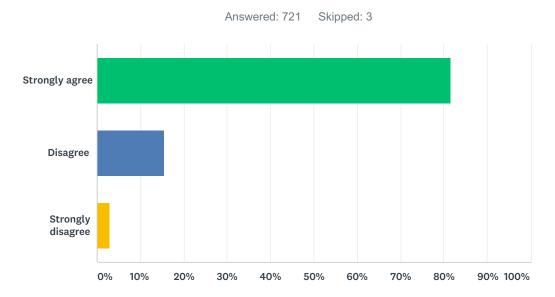
ANSWER CHOICES	RESPONSES	
Strongly agree	63.04%	452
Disagree	26.92%	193
Strongly disagree	10.04%	72
TOTAL		717

### Q35 My teachers give me the opportunity to show what I have learned in many ways



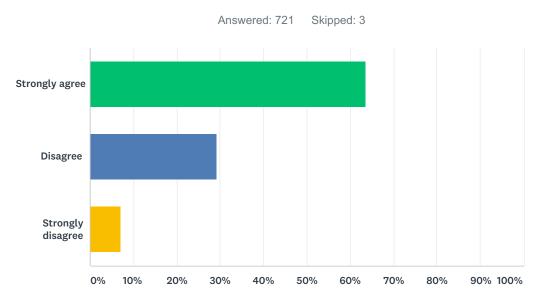
ANSWER CHOICES	RESPONSES	
Strongly agree	83.47%	596
Disagree	14.85%	106
Strongly disagree	1.68%	12
TOTAL		714

#### Q36 My teachers show me how to understand and learn from my mistake



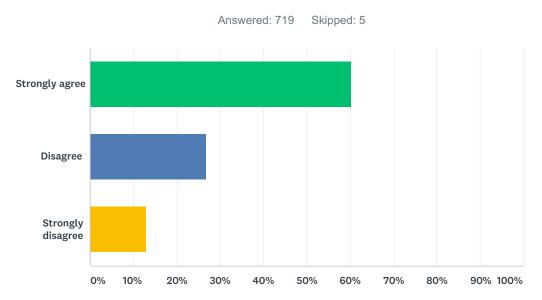
ANSWER CHOICES	RESPONSES	
Strongly agree	81.55%	588
Disagree	15.53%	112
Strongly disagree	2.91%	21
TOTAL		721

## Q37 Teachers and other adults at this school listen to students' ideas about how to improve the school



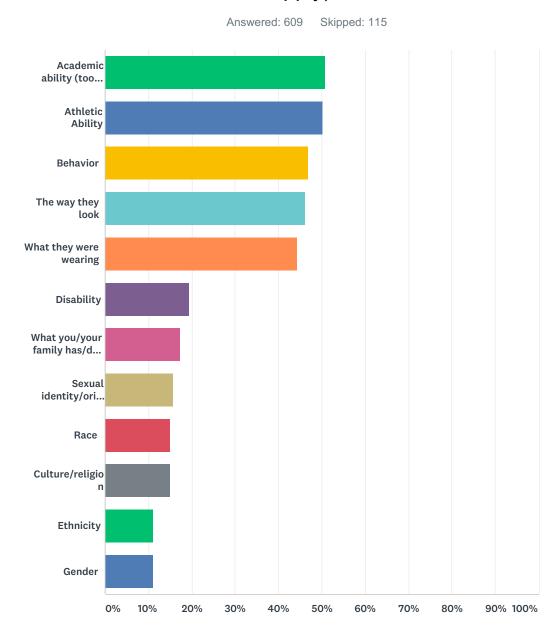
ANSWER CHOICES	RESPONSES	
Strongly agree	63.52%	458
Disagree	29.26%	211
Strongly disagree	7.21%	52
TOTAL		721

# Q38 I have a close trusting relationship with at least one adult at my school to whom I can go with a problem or concern



ANSWER CHOICES	RESPONSES	
Strongly agree	60.22%	433
Disagree	26.84%	193
Strongly disagree	12.93%	93
TOTAL		719

# Q39 I have seen students being insulted, teased or made fun of or excluded by other students because of the following: (check all that apply)

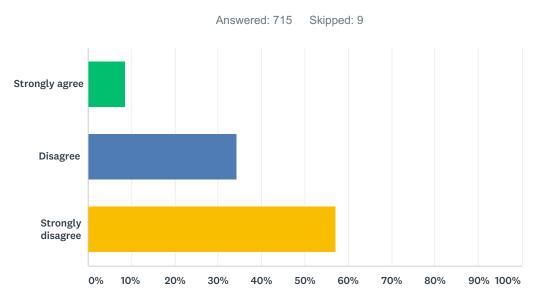


ANSWER CHOICES	RESPONSES	
Academic ability (too smart/not smart)	50.74%	309
Athletic Ability	50.25%	306
Behavior	46.80%	285
The way they look	46.31%	282
What they were wearing	44.33%	270
Disability	19.38%	118

#### Secondary School Climate Survey

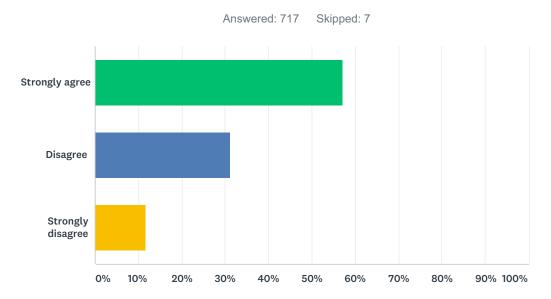
What you/your family has/does not have	17.41%	106
Sexual identity/orientation	15.76%	96
Race	15.11%	92
Culture/religion	15.11%	92
Ethnicity	11.17%	68
Gender	11.00%	67
Total Respondents: 609		

## Q40 I have felt threatened or made to feel physically unsafe by an adult at my school



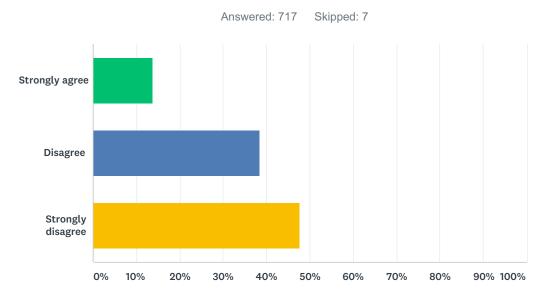
ANSWER CHOICES	RESPONSES	
Strongly agree	8.53%	61
Disagree	34.41%	246
Strongly disagree	57.06%	408
TOTAL		715

#### Q41 I have seen students spread rumors or gossip through social media



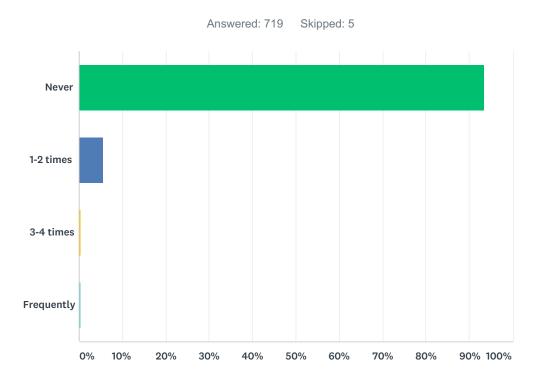
ANSWER CHOICES	RESPONSES	
Strongly agree	57.04%	409
Disagree	31.24%	224
Strongly disagree	11.72%	84
TOTAL		717

#### Q42 I have been the target of hurtful communication through social media



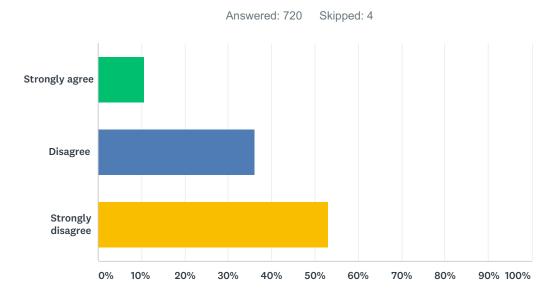
ANSWER CHOICES	RESPONSES	
Strongly agree	13.81%	99
Disagree	38.49%	276
Strongly disagree	47.70%	342
TOTAL		717

#### Q43 I have used social media to hurt others



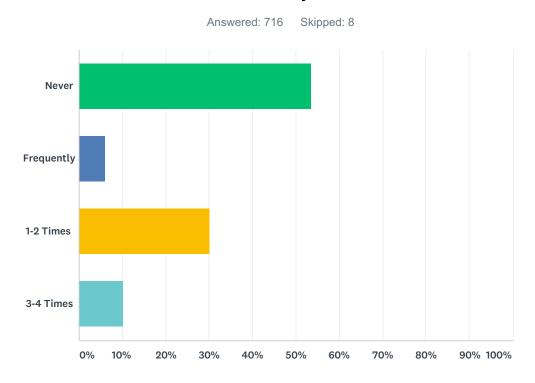
ANSWER CHOICES	RESPONSES	
Never	93.46%	672
1-2 times	5.70%	41
3-4 times	0.42%	3
Frequently	0.42%	3
TOTAL		719

### Q44 I have been hurt or physically threatened by other students



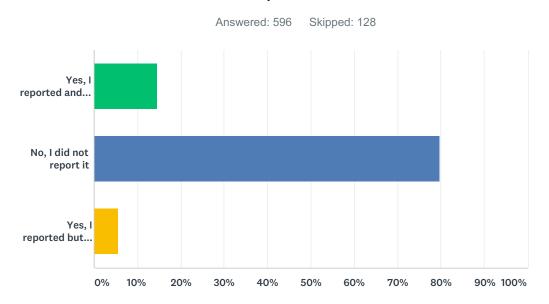
ANSWER CHOICES	RESPONSES	
Strongly agree	10.69%	77
Disagree	36.11%	260
Strongly disagree	53.19%	383
TOTAL		720

## Q45 I have been insulted, teased, made fun of, or excluded by other students at my school



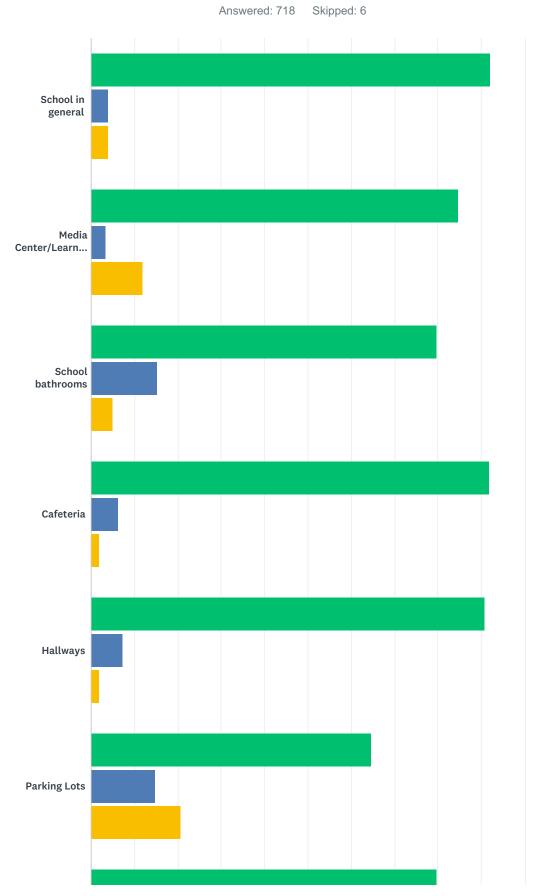
ANSWER CHOICES	RESPONSES	
Never	53.63%	384
Frequently	6.01%	43
1-2 Times	30.03%	215
3-4 Times	10.34%	74
TOTAL		716

# Q46 When you were insulted, teased, made fun of, or excluded did you report it?

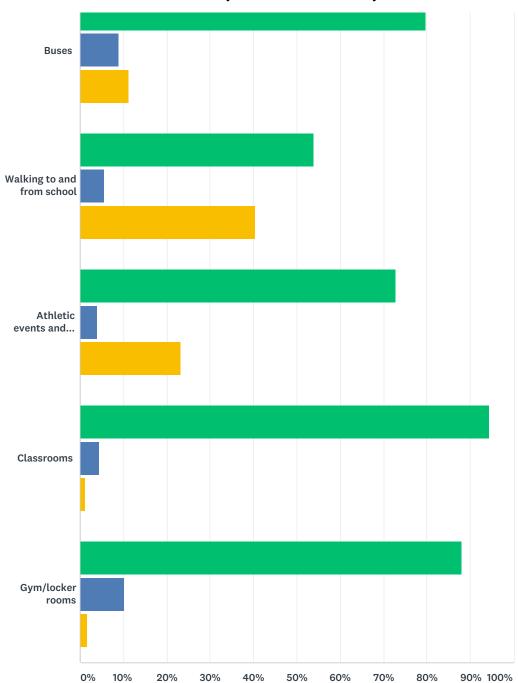


ANSWER CHOICES	RESPONSES	
Yes, I reported and was satisfied with the result	14.60%	87
No, I did not report it	79.70%	475
Yes, I reported but was dissatisfied with the result	5.70%	34
TOTAL		596

#### Q47 I feel physically safe when in the following spaces at school



#### Secondary School Climate Survey



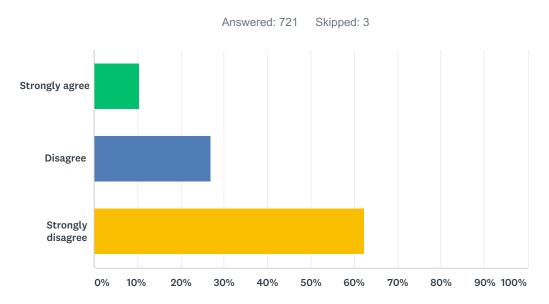
Yes	No	Doesn't apply to me

	YES	NO	DOESN'T APPLY TO ME	TOTAL	WEIGHTED AVERAGE
School in general	92.10% 641	4.02% 28	3.88% 27	696	1.12
Media Center/Learning Commons	84.75% 600	3.39% 24	11.86% 84	708	1.27
School bathrooms	79.69% 561	15.20% 107	5.11% 36	704	1.25
Cafeteria	91.91% 648	6.24% 44	1.84% 13	705	1.10

#### Secondary School Climate Survey

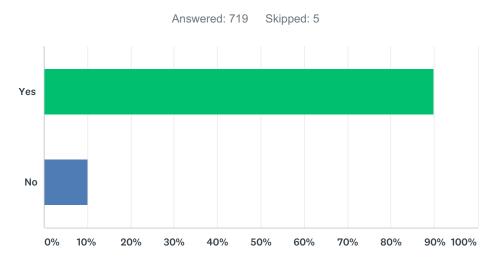
Hallways	90.74%	7.41%	1.85%		
	637	52	13	702	1.11
Parking Lots	64.55%	14.83%	20.62%		
	457	105	146	708	1.56
Buses	79.66%	8.96%	11.38%		
	560	63	80	703	1.32
Walking to and from school	53.90%	5.67%	40.43%		
	380	40	285	705	1.87
Athletic events and activities	72.91%	3.97%	23.12%		
	514	28	163	705	1.50
Classrooms	94.37%	4.37%	1.27%		
	670	31	9	710	1.07
Gym/locker rooms	88.07%	10.23%	1.70%		
-	620	72	12	704	1.14

### Q48 I have stayed home because I was uncomfortable or felt unsafe at school



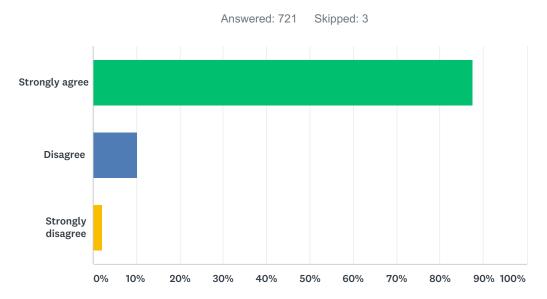
ANSWER CHOICES	RESPONSES	
Strongly agree	10.54%	76
Disagree	27.05%	195
Strongly disagree	62.41%	450
TOTAL		721

#### Q49 I know how to report anonymously using the TIPS line



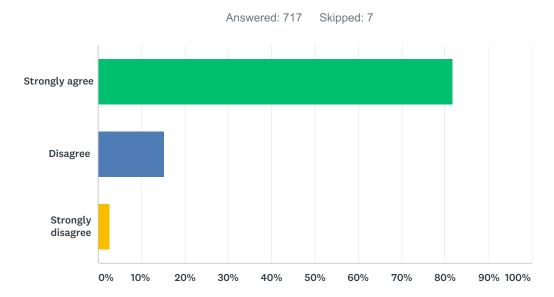
ANSWER CHOICES	RESPONSES	
Yes	89.99%	647
No	10.01%	72
TOTAL		719

#### Q50 There are clear consequences for breaking the rules



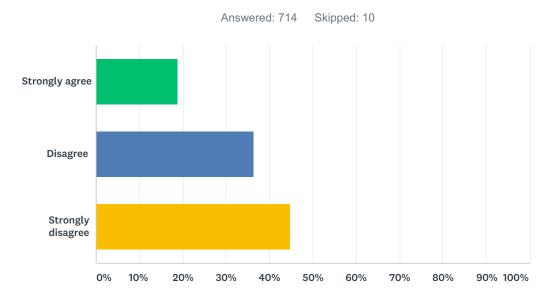
ANSWER CHOICES	RESPONSES	
Strongly agree	87.66%	532
Disagree	10.26%	74
Strongly disagree	2.08%	15
TOTAL	7	721

#### Q51 The school rules for behavior are consistently enforced



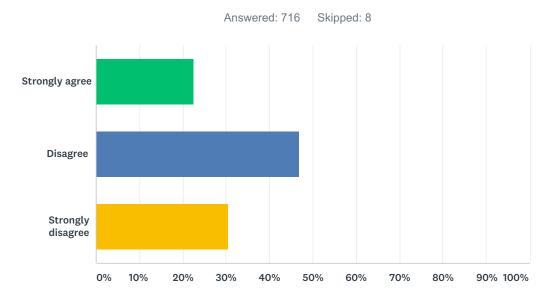
ANSWER CHOICES	RESPONSES	
Strongly agree	81.87%	587
Disagree	15.34%	110
Strongly disagree	2.79%	20
TOTAL		717

#### Q52 I am concerned about alcohol and/or drug abuse at my school



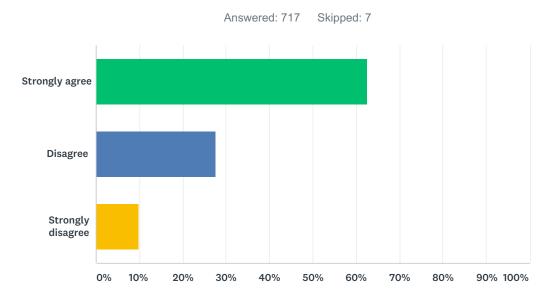
ANSWER CHOICES	RESPONSES	
Strongly agree	18.77%	134
Disagree	36.41%	260
Strongly disagree	44.82%	320
TOTAL		714

### Q53 I worry about violence from some students in my school



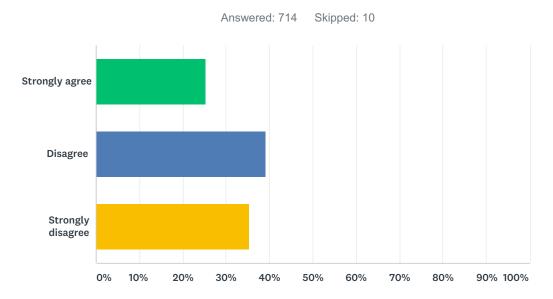
ANSWER CHOICES	RESPONSES	
Strongly agree	22.63%	162
Disagree	46.79%	335
Strongly disagree	30.59%	219
TOTAL		716

#### Q54 Adults at my school apply the same rules to all students equally



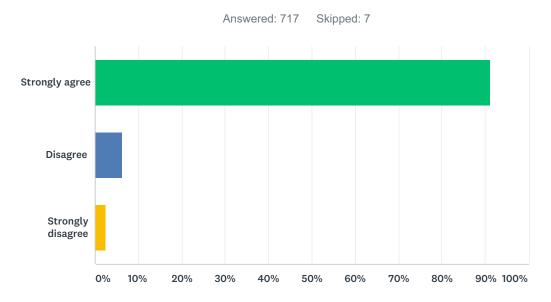
ANSWER CHOICES	RESPONSES	
Strongly agree	62.62%	449
Disagree	27.62%	198
Strongly disagree	9.76%	70
TOTAL		717

#### Q55 I worry about outsiders committing violence inside my school



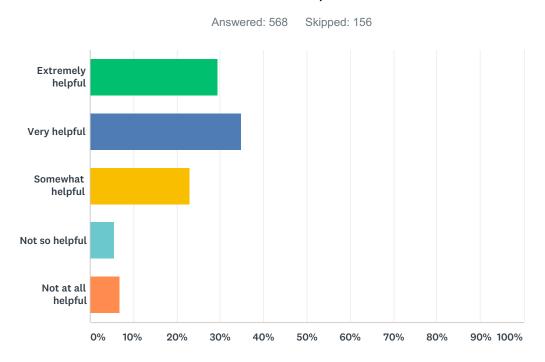
ANSWER CHOICES	RESPONSES	
Strongly agree	25.35%	181
Disagree	39.22%	280
Strongly disagree	35.43%	253
TOTAL		714

#### Q56 I feel my school has procedures in place to keep me safe



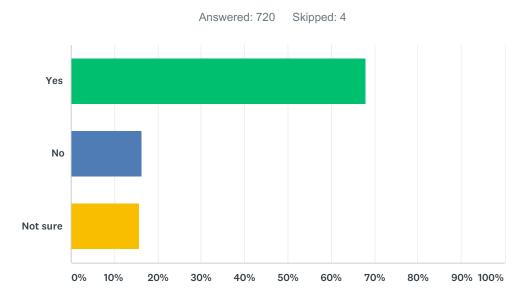
ANSWER CHOICES	RESPONSES	
Strongly agree	91.21%	654
Disagree	6.28%	45
Strongly disagree	2.51%	18
TOTAL		717

### Q57 Has the Chromebook made learning easier for you? (7th, 9th-12th Grades)



ANSWER CHOICES	RESPONSES	
Extremely helpful	29.44%	106
Very helpful	35.00%	126
Somewhat helpful	23.06%	83
Not so helpful	5.56%	20
Not at all helpful	6.94%	25
TOTAL		360

## Q58 While at school I have been taught ways to manage stress (like mindfulness, breathing, yoga, or other stress reducer activities)



ANSWER CHOICES	RESPONSES	
Yes	68.06%	490
No	16.25%	117
Not sure	15.69%	113
TOTAL		720